



Quality Schools for All Children

2024 SCHOOL ALITY GUIDE

PG. 5

MEET OUR COVER FAMILY PG. 23

UNDERSTANDING THE STATE REPORT CARDS PG. 24

LEARN ABOUT
CLEVELAND'S PUBLIC
SCHOOL OPTIONS

BOARD OF DIRECTORS

This School Quality Guide came together through the cooperation of school leaders, administrative assistants, school staff, and education stakeholders across the city and through the financial support of the Cleveland Foundation, The George Gund Foundation, and our Guide sponsors. Thank you.

School leaders, Cleveland Transformation Alliance staff, and RH Imagery have provided photos. A special thank you to the staff and students at William Rainey Harper and Rhodes School of Environmental Studies for allowing us to photograph your classrooms.

Layout and design by Kaitlin Meme and Allison Halco. Production by Brothers Printing. Special thanks to Advance Ohio for copy writing support. All content provided by the Cleveland Transformation Alliance, February 2024. For future content suggestions or changes, please email info@clevelandta.org.

Meghann Marnecheck, MPA

Executive Director
Meghann@mycleschool.org
Phone: 216.592.2306

Khadijah Fair

Family Engagement Manager Khadijah@mycleschool.org Phone: 216.592.2304

Honorable Justin M. Bibb* Mayor, City of Cleveland

Kurt Aey*
Director of Community Schools,
ESC of Lake Erie West

Dr. Tachelle I. BanksVice President, Student Belonging and Success, Cleveland State University

Mark Baumgartner*
Director of Professional Issues,
Cleveland Teachers Union

Dr. Radiah BlantonChief of Staff,
Cuyahoga Community College

Yasar Bora Superintendent, Horizon Science and Noble Academies

Quenton Davis
President, Cleveland Council
of Administrators and Supervisors

Erin DeimlingClient and Community Relations
Director. PNC

Diane Downing Executive Director, Say Yes Cleveland

Sara Elaqad
Chair. Cleveland Board of Education

Lee Friedman CEO, College Now Greater Cleveland

Richard M. GibsonPastor, Elizabeth Baptist Church

Leah HudnallVice Chair, Cleveland Board of Education

Sharon Sobol Jordan
President and CEO, United Way of
Greater Cleveland

Dr. Ethan KarpPresident and CEO, MAGNET

Katie Kelly* Executive Director, PRE4CLE Brooke King
Executive Director,
The Intergenerational Schools

Andrew McRae CEO, Breakthrough Public Schools

Dr. Warren Morgan*CEO, Cleveland Metropolitan
School District

Ann Mullin*
Executive Vice President,
The George Gund Foundation

Jeffery Patterson* CEO, Cuyahoga Metropolitan Housing Authority

Michele Pomerantz*
Chief Education Officer, City of
Cleveland and Board Vice Chair

Erin Randel Parent

Denyelle Rashid*
Parent

Dr. José Reyes Pastor, Nueva Vida Church

Victor A. Ruiz Executive Director, Esperanza, Inc.

Autumn Russell
President & CEO, Greater
Cleveland Career Consortium

Dr. Michael SchoopSenior Vice President for Talent,
Greater Cleveland Partnership

Holly Trifiro Education Strategist, ReinventED Consulting

Jeremiah Triplett Parent

Dr. Helen WilliamsVice President, Strategy,
Cleveland Foundation

^{*} Designates Executive Committee Member

FROM OUR MAYOR



DEAR CLEVELAND FAMILIES,

On behalf of the Cleveland Transformation Alliance, I am pleased to present the 2024 School Quality Guide. This valuable information is intended to assist you in discovering the most

suitable school for the children in your life. You can use it to evaluate academic ratings, school location, contact details, distinctive school offerings, and scan QR codes to access more information online. I hope that you find its contents useful and easy to navigate.

Every child deserves their best-fit education to set them on a pathway to future success. To help you find the right public school - whether it's a Cleveland Metropolitan School District school or a tuition-free charter school - this guide can help you explore all your options. Once you decide on a school, simply reach out to the school or a Cleveland Transformation Alliance staff member for assistance with the application process.

Visit myCLEschool.org for an interactive school finder that can be used in collaboration with this guide. The site allows families to find schools by neighborhood, programs offered, ratings, and tools to plan a route to school.

You can use this Guide and the interactive school finder tool online to research schools and make an informed school choice decision. If your child is enrolled in their best-fit school, they will be more excited about learning and more likely to persist through graduation.

This is the year our community must reignite the commitment to work together to support high-quality learning for all of Cleveland's students. We must do better for our students and our city.

Sincerely,

J. N.K.

The Honorable Justin M. Bibb

Mayor, City of Cleveland | Chair, Cleveland Transformation Alliance

TABLE OF CONTENTS

Thank You to Our Sponsors4	Navigating Challenges13
Meet Our Cover Family5	A Path to Success17
Timeline6	The Montessori Model18
Say Yes Cleveland8	Pre4CLE19
Say Yes Scholarships9	What's Our Why20
Finding the Right Fit10	Using This Guide21
My Top School Choices11	School Profiles24-109
Postsecondary Options12	

THANK YOU TO OUR SPONSORS

MAGNA CUM LAUDE SPONSOR



CUM LAUDE SPONSOR



HONOR ROLL SPONSORS













MENTOR SPONSORS











MEET OUR COVER FAMILY



CLEVELAND EDUCATION OPTIONS HELP FAMILIES 'DO THINGS DIFFERENTLY' TO FIND A CULTURE OF SUCCESS

myra Perry loves the arts and enjoys showing off her creative side while drawing, dancing, and helping friends and family with uniquely crafted hairstyles and fingernail designs.

Alesiana Parker, Perry's older sister, is a buckle-down learner who does her best work when she can dial in to her studies and immerse herself in the material of a subject while blocking out distractions.

"The girls take their learning very seriously, but very differently," said their mother, Denise Parker. "It was very important to us to find the right schools that let them thrive their own way.

"Educational settings are not a one-size-fits-all picture, and I think it's important to recognize that, to have the ability to do things differently and give children what they need to succeed."

That's why the student-centered public schools in the city of Cleveland are the answer for Parker's children and nearly 50,000 other students in Northeast Ohio. The city's 100-plus educational settings set up vibrant learning spaces where rigorous curriculums are delivered in a way students can master a variety of skills and achieve their potential.

Families can choose and refine their school options based on programs, locations and more, a step that personalizes the decision-making process.

Perry, a 9th-grader, found her home at CMSD's School of the Arts, an audition-based center of learning that integrates the arts with college preparatory academics.

Meanwhile, Parker, who is in her junior year, opted for the Ohio Connections Academy, an online public charter school that personalizes education while also building a community that fosters success. With the flexibility to complete her classes, she can pursue her love of animals by working parttime at a doggie daycare.

Khadijah Fair, Family Engagement Manager with Cleveland Transformation Alliance, helped guide Perry and Parker finalize their school selection, Denise Parker said. Fair supported the Parker family by helping them navigate Cleveland's various public school choices and the enrollment process. The collective partnership between district leaders, educators and families is a calling card for the city's schools.

"Cleveland schools have been a blessing, there's so much to offer families," said Parker, who is also the mother of three adult children. "It's exactly what we needed, and we are lucky to have the diversity of choices and the cultures that nurture our children.

"For me, that's important, and I feel strongly about that. I would tell anyone that Cleveland's public schools have what their children want. You can find the school that engages your kids and helps them in any direction they want to go."

TIMELINE

FALL 2011

Cleveland Mayor Frank G. Jackson convenes a coalition of education, nonprofit, philanthropic, and business leaders to forge a dramatically different path for Cleveland schools.

SPRING 2012

The coalition sends Cleveland's Plan for Transforming Schools to Ohio's governor and lawmakers.

JULY 2012

State legislators pass the bipartisan House Bill 525 to implement the Cleveland Plan. Governor Kasich signs



the bill into law, enabling reform work to begin.

NOVEMBER 2012

Voters approve a 15mill school levy, the first operating levy passed in 16 years and the largest



in the city's history. For the first time, a share of operating levy money is set aside for high-performing charter schools formally partnered with or sponsored by the CMSD.

DECEMBER 2012

The Cleveland Transformation Alliance, a new nonprofit tasked

Transformation Alliance

Quality Schools for All Children

Cleveland

with overseeing reform efforts, begins operations.

MAY 2013

The Cleveland Teachers Union votes on a new contract that formalizes changes in state law and



provides additional flexibility at the school level. Key elements include changing the teacher compensation system, reducing the weight of seniority in layoff decisions, and providing schools with more say in hiring, and the length of the school day.

SPRING 2014

The Alliance launches its website and releases its comprehensive guide on school quality for all



Cleveland public schools, both district and charter.

Pre4CLE launches with a goal of ensuring all 3- and 4-year-old children in Cleveland have access to a high-quality preschool by: Increasing the number of high-quality preschools in Cleveland; Helping preschool providers improve their quality rating; Connecting families to quality preschool programs.

AUGUST 2014

CMSD begins to leverage its new structure, work rules, and other systemic changes made possible by the Cleveland Plan.

NOVEMBER 2014

Voters pass a capital bond to support the CMSD's Facilities Master Plan.



JUNE 2015

The Alliance releases its first report to the community on the implementation and impact of the Cleveland Plan.

FALL 2015

Building on the Higher Education Compact's efforts to improve college readiness, access, and persistence rates for CMSD students, the local community begins to explore Say Yes to Education as a potential partner in reform efforts.

The Ohio legislature overwhelmingly passed House Bill 2, which significantly strengthens the accountability structures that govern Ohio's charter sector without compromising the school level autonomy that is critical to the charter school model.

FALL 2016

Voters approve Issue 108, a renewal of the 15-mill operating levy first passed in 2012.

JANUARY 2019

Cleveland officially becomes the fourth Say Yes to Education chapter in the nation, announcing nearly \$82



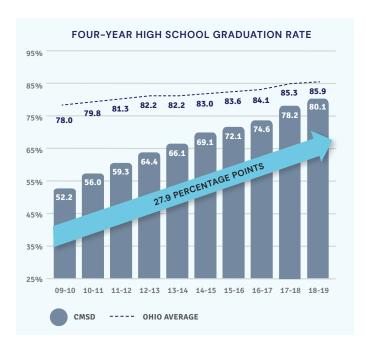
million in gifts raised out of a total campaign of \$125 million, which will fund post-secondary scholarships for Cleveland residents who graduate from CMSD or partnering charter high schools for the next 25 years.

SPRING 2019

CMSD, at the urging of the Bond Accountability Commission, begins a review of its Master Facilities Plan with long-term planning meetings for its K-8 schools. Factors considered include building age and use, program strength, and population trends across the city. Charter schools are part of that review.

FALL 2020

The Ohio Department of Education releases data on CMSD's graduation rate for the Class of 2019, showing a 27.9 percentage point increase in ten years.



FALL 2021

Cleveland Transformation Alliance convenes conversations to update The Cleveland Plan to reflect successes, our continued work, and lessons learned during the pandemic. The CTA Board votes to support the update in September 2021. A month later, the Board also approves its first-ever strategic plan.

WINTER 2023

The Cleveland Transformation Alliance updates the online School Finder Tool and the printed School Quality Guide to make them better tools for families. The refreshed resources provide more information about the "extras" provided by schools and improves the ability to search for schools aligned to children's interests.



SAY YES CLEVELAND





In January 2019, Say Yes Cleveland was launched, creating a game-changing opportunity for generations of Clevelanders. For the next 25 years, Say Yes Cleveland will provide two big things for students in CMSD and partnering charter schools: support services in school from PreK through high school graduation, and tuition scholarships after high school.

SUPPORT SERVICES

Say Yes Cleveland provides support services to students from PreK through 12th grade, in 100% of CMSD and partner charter schools as of August 2022.

Services include

- After-school & summer programming.
- · Legal assistance.
- Mental health services.
- A Family Support Specialist in each school to connect students and their families to needed assistance.

TUITION SCHOLARSHIPS

Say Yes Cleveland provides scholarships to eligible CMSD and partner charter high school graduates toward the cost of tuition at college or postsecondary programs, after federal and state grants.

Say Yes scholarships can be used

- At all public universities, community colleges in Ohio.
- Any Pell-eligible certificate program in Ohio.
- Over 100 private colleges and universities across the country.



WHY SAY YES?

Cleveland's future belongs to its children. That's why Say Yes Cleveland is working to unite our community behind a program that provides the children in our public schools with the supports they need to overcome barriers throughout their school years. Then, after high school, it creates wider opportunities for them by providing a tuition scholarship toward a college degree or career training certificate.

SayYesCleveland.org

SAY YES SCHOLARSHIPS

ARE YOU ELIGIBLE?

ENROLLMENT + RESIDENCY

= ELIGIBILITY

To be eligible for a scholarship, a student must:

- **1. Be continuously enrolled** in a CMSD or partner charter high school, from ninth grade through graduation.
- 2. Live within the CMSD boundaries continuously from ninth grade through graduation—including the city of Cleveland, the villages of Bratenahl, Linndale, and Newburgh Heights, and parts of Brook Park and Garfield Heights. See map, page 5. Any high school student who experiences homelessness should connect with their school counselor and Project ACT to ensure scholarship eligibility.

Say Yes Cleveland provides scholarships covering the cost of college or postsecondary tuition, after federal and state grants, to every eligible CMSD high school graduate.

What's Covered?

Say Yes scholarships apply to tuition only. Students may be able to use institutional aid and other non-Say Yes scholarships for non-tuition expenses such as room, board, or books.

The scholarship will address the gap between the total cost of tuition, minus federal and state grants.

AT OHIO PUBLIC INSTITUTIONS & PRIVATE SCHOOLS NATIONWIDE

- Students in families earning earning \$75,000 or less per year, will have the full tuition difference paid for up to eight semesters.
- Students in families earning over\$75,000 a year will receive up to \$5,000 annually, covering up to eight semesters.

Say Yes Cleveland Scholarships are made possible through the generosity of individuals, businesses, foundations, higher education partners, and others in the community.

VISIT SAYYESCLEVELAND.ORG FOR PARTICIPATING COLLEGES.



Look for this badge on school listings to find schools that offer Say Yes Cleveland support services (K-8 and high schools) and that offer Say Yes scholarships to eligible graduates (high schools).

FINDING THE RIGHT FIT

I'D LIKE TO FIND A SCHOOL: in near		
I'D LIKE TO GET TO SCHOOL BY:		
Walking Driving/ Carpooling Yellow Bus RTA For details on transportation options, see page 190.		
Here are a few steps to help choose the best school for your student:		
CONSIDER YOUR CHILD AND FAMILY After all, you know your student better than anyone else does!		
My child is interested in:		
Art Extracurriculars Gifted Program STEM STEM SPecial Ed Classrooms Technology		
My child wants to have a career in:		
I need/want:		
An English learning program. A gifted program.		
O Disability services. O A dual language program.		
Before or after school care. Population diversity within the school.		
GATHER INFORMATION ABOUT SCHOOLS Use this guide and visit myCLEschool.org to read reviews, view state data, and gather all the information you need to compare schools. Talk to friends and family members to learn about a particular school.		
VISIT & OBSERVE Call or stop in to make an appointment for a tour of the school, and to observe classes in progress, if possible.		

APPLY TO THE SCHOOL(S) YOU CHOOSE

Begin this process as early as possible in order to ensure you meet all the deadlines.

MY TOP SCHOOL CHOICES

Name of School		Notes From My Visit
Performance/Progress		
Programs		
Other Qualities		
Name of School		Notes From My Visit
Performance/Progress		
Programs		
Other Qualities		
Name of School		Notes From My Visit
Performance/Progress		
Programs		
Other Qualities		
Must haves	Nice to	o have

POSTSECONDARY OPTIONS





HELPING CLEVELAND STUDENTS SAY YES! TO HIGHER EDUCATION

College Now provides support and resources to middle school students,

high school students, and adult learners to prepare for and explore educational opportunities after high school, including two-year and fouryear degree programs and technical/ vocational certificate programs.

Our advisors serve 29,000 students each year in more than 185 settings, including schools, our downtown Resource Center, businesses, and community settings.

www.collegenowgc.org 216-241-5587

COLLEGE READINESS



1. PREPARE FOR COLLEGE & CAREER

At College Now, advisors are uniquely trained to match individuals of all ages and levels of experience with the educational pathways to wealth-creating occupations. This is not a "one size fits all" approach. For some the educational pathway might be a four-year degree in accounting; for others, a two-year nursing degree; and still for others, an 18-month welding apprenticeship.

College Now advisors meet students where they are, assess their education and career experience and goals, and match them with the opportunities that are their best fit.

2. COLLEGE & CAREER ACCESS ADVISING

With the help of College Now advisors, students develop a college and career plan by:

- Determining their skills and interests
- Exploring career fields and relevant academic programs
- · Navigating the admissions process, and
- Registering for required tests.

3. FINANCIAL AID & STUDENT LOAN COUNSELING

College Now offers advising in schools, in our Resource Center and at community venues on student financial aid, including:

- Learning about financial aid options
- Completing the FAFSA (Free Application for Federal Student Aid), federal, state, institutional, and private grants, loans, and scholarships
- Evaluating financial aid award packages

The advisors focus on helping students achieve a goal of securing maximum financial aid with minimal loan debt.

NAVIGATING CHALLENGES



WE'LL TAKE YOU THERE!

CMSD provides transportation for students who live one or more miles from school, and provides free RTA passes for older students.



CALL THE TRANSPORTATION HOTLINE

216-838-4287 (or 216-838-4BUS) to understand your options. Hotline staff are available weekdays through the school year and in the summer.

Busing for all CMSD students and most Cleveland charter school students is coordinated by the CMSD Transportation Department. Their professional staff work closely with school choice and enrollment to offer complete information to families about their options for schools and busing.

TRANSPORTATION SERVICES

GETTING TO NEIGHBORHOOD ELEMENTARY SCHOOLS—DISTRICT AND CHARTER

Preschool students are eligible for transportation only if they have a disability. Transportation eligibility is based on distance from the home residence to the school.

Students in grades K-8 must live 1.00 miles or more from their home school to receive some form of transportation service. To receive a yellow school bus, students must live within a 1.00-mile—3.00-mile radius, except for CMSD city-wide draw schools.

Students in grades 9-12 must live 1.00 miles or more from their home school to receive RTA transportation. (Identification swipe cards are provided for this group.) The State of Ohio only requires transportation for students in grades K-8 who reside more than 2.0 miles from school. Ohio does not require transportation for grades 9-12.



GETTING TO HIGH SCHOOL

CMSD partners closely with RTA to deliver students safe and sound to school on time every day through their buses, trains, and stations.

Students in grades 9-12 receive combination school ID cards that include an RTA swipe pass to allow them to travel from 6 am - 8 pm weekdays.

Special situations:

Students with disabilities of all ages are provided with transportation if it's included in their Individualized Education Program (IEP).

Did you choose an elementary school outside your neighborhood?

Transportation is not guaranteed for students in schools other than their closest neighborhood school, but staff can work with you to identify available routes. Students at schools with unique models, and the single-gender elementary schools may be eligible for yellow bus access. You can call the hotline at 216-838-4BUS all year-round, including through the summer to explore your options.

Do you live outside of Cleveland?

There are some addresses outside the city of Cleveland that fall within the footprint of the CMSD and are eligible for transportation. If you live outside of CMSD's service area, you must make your own transportation arrangements.

If you're staying somewhere temporarily:

You may access transportation services by bus, cab, or van through Project ACT.

NAVIGATING CHALLENGES

DID YOU KNOW?

Homelessness goes by many names—staying with family, doubling up, in transition—and deeply affects students' ability to learn. More than six percent of children in Cleveland experience homelessness in a given year.



SUPPORTING YOUTH AND FAMILIES IN TRANSITION

Project ACT provides instructional and support services to students in preschool through grade 12 who are in temporary living situations.

They offer a holistic and comprehensive approach to ensure students have access to education and can fully participate in school, including:

- Removing barriers that would limit a student's ability to fully engage and participate in school activities and events.
- Partnering with families to identify and meet student's physical, social, and emotional needs.
- Empowering parents to support their children.

You can register your child with Project ACT at the district office, 1111 Superior Ave; the corner of 12th and Superior. They are open Monday through Friday, 8 am -4 pm to register your child. Call 216-838-0210 for more information on how you can help students navigate these transitions.

STUDENTS IN TEMPORARY LIVING SITUATIONS

Students in temporary living situations face significant barriers to educational success and benefit from the stability that a secure school placement can provide. The McKinney-Vento Homeless Assistance Act is a federal law that grants important educational rights to students in temporary living situations.

A student is protected under McKinney-Vento if they lack a fixed, regular, and adequate nighttime residence. This includes children and youth who are:

- Staying in a shelter, including emergency/transitional shelters, domestic violence shelters, and runaway and homeless youth shelters.
- Doubled-up with a friend, relative or someone else because their family lost their home due to eviction, foreclosure, natural disaster, or economic reasons; or staying in a motel, hotel, trailer park, or campground because they have nowhere else to go.
- Staying in housing that is substandard or lacks full utilities.
- Living in places not ordinarily used for sleeping, including cars, parks, public places, abandoned buildings, or bus or train stations.
- Abandoned in a hospital.
- Unaccompanied youth, not living at home. This includes children and youth who:
 - Were asked to leave home or locked out by a parent/legal guardian,
 - Left home without consent of parents (runaways), or
 - Are living doubled-up without a legal guardian due to economic reasons or lack formal custody papers while their parents may be incarcerated, hospitalized, or in a rehabilitation center.

Know Your Rights

- Students in temporary housing have a right under the McKinney-Vento Act to:
- Receive a free, appropriate public education.
- Enroll in school immediately, even if lacking documents normally required for enrollment, or having missed application or enrollment deadlines during any period of homelessness.
- Attend classes while the school gathers needed documents.
- Continue attending the school of origin, or enroll in a different school where space is available, at the request of the parent, guardian, or Receive transportation to and from school.
- Receive educational services comparable to those provided to students in permanent housing.
- The right to a written explanation if your child is assigned to a school other than the school of your choice, and the right to appeal that decision.

WHEN, HOW (AND IF) TO CHANGE SCHOOLS

It's always tough to be the new kid in the middle of the school year: to find new friends, adapt to new teachers and rules. But for more than 6.5 million students nationwide, being the new kid can be a frequent occurrence—and there is a cost to their social and academic development.

What Is Student Mobility?

In K-12 education, "student mobility," also called "churn" or "transience," can include any time a student changes schools for reasons other than grade promotion, but in general it refers to students changing schools during a school year.

It may be voluntary—such as a student changing schools to participate in a new program—or involuntary, such as being expelled or escaping from bullying. Student mobility is often related to residential mobility, such as when a family becomes homeless or moves due to changes in a parent's job.

The Summer Switch

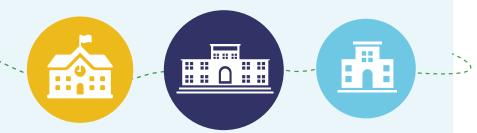
Voluntary transfers, which are more likely to happen during the summer, cause less academic disruption and may be associated with academic improvement if they lead to better services for the student.

Changing Schools because of Conflict

You are an expert on your child and their needs. Before moving them to another school, which could impact their achievement long term, try working through the conflict as your child's advocate. No one knows your child better than you; the school should welcome your presence and efforts to improve their experience and achievement at school. For tips, see page 194.

Excerpted from Sparks, S. (2016, August 11). Student Mobility: How It Affects Learning. Education Week. Retrieved December 18, 2019 from http://www.edweek.org/ew/issues/student-mobility/

HOW DOES MOBILITY AFFECT STUDENT LEARNING?



Even normal transitions—at the start of school, sixth and ninth grades for example—can cause some students to stumble. Prior research has found students who attended K-8 schools have slightly higher academic achievement than those who attended 6-8 middle schools, and students are at higher risk of dropping out or having behavior issues during transition years like ninth grade.

Various studies have found student mobility—and particularly multiple moves—is associated with a lower school engagement, poorer grades, and a higher risk of dropping out of high school. Research has found students **generally lose about three months of reading and math learning** each time they switch schools.

CHOOSING AND STICKING TO YOUR CHOICE IN THE EARLY YEARS



Mobility can be particularly hard on children in the early grades, as they learn foundational skills and build trust with peers and educators. A 2015 study found that the more often early elementary students moved, the lower they scored on both the state standardized math test, and on teacher observations of the students' critical thinking.

NAVIGATING CHALLENGES

WHEN CONFLICTS ARISE

Conflict is a normal part of life. When conflicts arise at school, there are things you can do to improve the situation and open up communication.

1.



Stay positive. Your words are the most powerful to your child and will shape their expectations. Even if you're feeling negative toward an adult at the school, try not to let your child know that.

2



Listen carefully. In order to get the facts straight, ask your child open- ended questions, then follow up by asking for specific examples that tell you what you're dealing with. Make notes about the issue with dates to help you notice patterns.

Does your student just need to vent?

Sharing with you may help put their feelings into words.

3.



Brainstorm solutions together. Your child may have some ideas about what they, the teacher, or you can do to fix the problem. Soliciting your child's input will show them their thoughts are valued, and forging a plan together may help them be more receptive to possible solutions.

4.



Observe the situation. Get as much information as you can about the source of the conflict before scheduling a meeting with staff. Question other parents whose children are or were in the same situation for their input.

5.



Open a dialogue. Ask, "How do you feel my child is doing?" Listen to the staff member's assessment and suggestions before you express your concerns. Posing questions and avoiding accusations will yield the best results. Bring along a notepad with your notes, and to keep track of what responses you receive.

6



Build the connection. Volunteering time or keeping in regular contact with a teacher by phone, text, or email will help you understand each other and communicate better. When a teacher does make an extra effort with your child, reach out to show your appreciation.

/



If necessary, meet with the next person up the chain of command. If you feel the situation isn't improving and you aren't getting an adequate response from the teacher, request a meeting with a school

leader. The principal may be able to explain the teacher's approach and more objectively assess the situation. You can find out from the school's website who the principal reports to.

8.



Give it some time. Some changes take time to show up in a child's achievement, but monitor your child to see if things are improving, staying the same, or getting worse. 9



Explore your options. Would a different teacher or classroom make a difference? Have you taken the issue to the top of this school and found no relief? Studies have shown that children who switch schools lose out on learning, so try to hold out until the end of the year.

A PATH TO SUCCESS





A PATH TO SUCCESS FOR EVERY STUDENT: DROP OUT PREVENTION & CREDIT RECOVERY

ne of life's most celebrated milestones is watching a young person cross the stage at high school graduation. If that student has overcome obstacles to earning their diploma, the feelings of joy and pride are multiplied.

This might include a young mother who walks across the stage and poses for a photo with her smiling baby or a young man who needs a second, third, or fourth chance to succeed. For some students, the definition of "success" might not include a high school diploma, says Dean Manke, director of Invictus High School, describing a former student who has stayed in touch and now owns a professional car detailing business.

OVERCOMING OBSTACLES

If the COVID-19 pandemic taught us anything, it's that traditional classroom-based learning isn't the best fit for every student. We also know that students who struggled before the pandemic are at increased risk of dropping out, so connecting them with a program that meets their needs is more important than ever. "These aren't bad kids who couldn't make it," says Manke, "they are just kids, often who have experienced trauma, who are struggling to succeed in a regular classroom environment."

Invictus' programs emphasize flexible, self-paced learning, mentoring, peer groups, mental health services, and academic plans that allow each student to define his/her own goals. Many dropout prevention and recovery programs are based on the Career-Based Intervention model, with a focus on career exploration, employment skills, and workbased learning.

A PATH FOR EVERY STUDENT

Public schools in Cleveland that offer an alternative route to graduation include: Castle High School, Frederick Douglass, Invictus High School, Lake Erie International High School, Old Brook High School, Promise Academy, and Regent High School.

QUESTIONS TO ASK

If your student/family is considering a dropout prevention or credit recovery program, the questions below can help you find the best fit school.

- What is the school's approach to education?
- What kinds of support are available to meet students' academic needs?
- How does the school handle student behavior challenges?
- Are there social-emotional and mental health supports available?
- How do you keep students engaged in the school community?
- What kind of programs take place on campus?
- How do they work with students to set and achieve personalized goals?
- Are lessons completed in person, online, or both?
- How do they personalize student learning?
- What kind of planning do you provide for after graduation?
- Are there specialists (counselors, etc.) are available at the school?
- How does the school communicate with families?

THE MONTESSORI MODEL

A BEST-FIT SCHOOL FOR EVERY CHILD: THE MONTESSORI MODEL

leveland is committed to being a leader in a nationwide movement toward learning that is more personalized and engages students more deeply, giving students more control of their learning.

"In a child-centered approach, learning should be joyful; education is about seeing the potential in every child and striving to unlock that potential," says Jacqui Miller, Director of Montessori Programming and Operations for Cleveland Metropolitan School District (CMSD).

The Montessori Method is one of the ways CMSD works toward this new vision of education. It is a developmental, child-centered approach to learning based on the belief that children want to learn and that they learn best when they have choices about what and how they learn.

Two CMSD schools, Tremont Montessori and Stonebrook-White Montessori, are working toward a school-wide implementation of the model. Other district schools share some of the techniques inherent in the Montessori model. For example, Personalized Learning model schools are child-centered and Inquiry-Based schools center on experiential learning.

Some of the hallmarks of a Montessori classroom include:

- Multi-age classes with decreased focus on grade-level tasks and a nontraditional grading system, students stay in a class for multiple years.
- Students choose what they want to work on, how long they will do an activity, and with whom they will work.
- Montessori classrooms feature a prepared learning environment and specially designed learning materials, where everything has a purpose and place, designed to fit children's hands and abilities.
- Teachers give small-group or individual lessons (rather than whole-group lessons) and move throughout the classroom, encouraging student independence.
- Focuses on the whole student—social, emotional, intellectual, and physical development, based on the psychology of learning.

Learning and development don't happen on a set timeline for every child, despite what many people think. "So, staying in the same class environment, with the same teacher and classmates, allows for learning relationships to develop and for learning to build," notes Miller, citing another benefit of the Montessori approach.

In addition to supporting CMSD's dedicated Montessori schools, Miller assists other District schools with their Positive Behavioral Interventions and Supports (PBIS) programs. In a shift from traditional (punishment-based) discipline, the PBIS approach teaches kids about behavior expectations and strategies to build pro-social behavior.



Jacqui Miller

Connecting this to the Montessori model, classrooms are learning communities where children help establish behavior expectations and where social interactions are encouraged and navigated throughout the learning day. According to research, PBIS leads to better student behavior and improved grades. And there's some evidence that PBIS may lead to less bullying.

A child-centered approach to education also recognizes that a one-size-fits-all approach to education doesn't meet the needs of every child. Some students thrive with routine and structure, while others benefit from flexibility and independence. Either way, notes Miller, "when parents understand what's possible and feel empowered, we can do remarkable things."

QUESTIONS TO ASK

If your student/family is interested in the Montessori approach to learning or a child-centered approach to learning, the questions below can help.

- In what ways does the school encourage student independence?
- Are there ways for kids of different ages and grade levels to learn together?
- Does the school use a Positive Behavioral Intervention and Support system (PBIS) to teach students (not just reward) positive behaviors?
- Are there social-emotional and mental health supports available?
- Have teachers participated in any special or unique training?
- How do they work with students to measure progress and set goals?
- How do they personalize student learning?
- What enrichment programs are available to students?

PRE4CLE

Find a high-quality preschool for your 3- or 4-year-old today!

WHY QUALITY MATTERS

Research shows that children who participate in high-quality early childhood programs are more likely to have better-developed language and social skills when they get to kindergarten, reach high school graduation, and pursue college or vocational training programs and have good careers as adults. School readiness starts well before children enter the door to kindergarten.

WHAT IS HIGH-QUALITY PRESCHOOL?

High-quality preschools have earned a 3-, 4-, or 5-star rating on Ohio's Step Up To Quality rating system. Every PRE4CLE preschool is made up of six high-quality elements:

- ENVIRONMENTS that are fun, welcoming, safe and caring
- STAFF AND TEACHERS who are well-trained and professional
- RESEARCH-BASED CURRICULUM with lesson plans for each day's activities
- EDUCATIONAL ACTIVITIES to prepare your child for kindergarten
- CREATIVE AND IMAGINATIVE PLAY to inspire a lifelong love of learning
- FEEDBACK about your child's learning and progress

Enroll today! Scholarships are available!

Visit PRE4CLE.org/enroll or call Starting Point at 216-575-0061 to find a high-quality preschool that works for you and your family.



PRE4CLE is a collective impact initiative working to expand access to all 3- and 4-year-olds in Cleveland so that every child enters kindergarten ready to succeed. Developed in 2013 to fulfill a core goal of Cleveland's Plan for Transforming Schools, PRE4CLE staff work with partner organizations across the city to prioritize high-quality preschool for Cleveland's youngest learners by:

- Connecting families to high-quality public and private preschool programs;
- · Connecting preschool providers to tools, resources, and key partners to increase their quality and serve more children; and
- Providing strategic leadership and advocacy to accelerate the ability of high-quality preschool in Cleveland.

LEARN MORE AT PRE4CLE.ORG.









WHAT'S OUR WHY

All Cleveland public education students have a high-quality, equitable education in schools that inspire joy in learning.

There is educational equity: Every student gets the services, resources, connections, and learning opportunities they need to realize their full potential, regardless of who they are or where they live. Educational equity must be intentionally co-created and continually revisited by members of the larger Cleveland community, including students, families, teachers, and school staff.

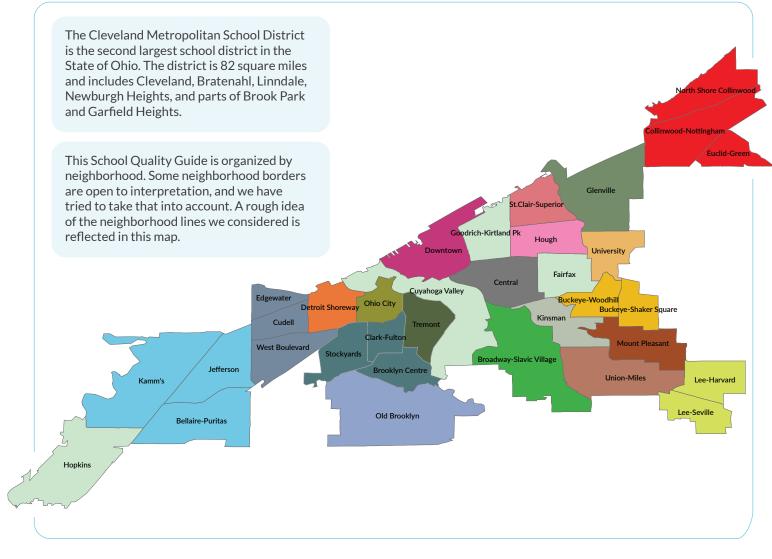




The Cleveland Transformation Alliance, created through The Cleveland Plan, is a trusted community partner working to ensure every student is engaged in a high-quality, equitable education. The CTA gives families and students the information they need to commit to their best-fit public school.

The work of the Alliance is collaborative. Our board represents the broad coalition that supported the Cleveland Plan through legislation, and implementation. Our community has much to be proud of but there is more work to do to ensure Cleveland is a thriving community where every child is flourishing in their best-fit school.

USING THIS GUIDE



THE 2023 SCHOOL QUALITY GUIDE HAS BEEN ORGANIZED TO ALLOW SCHOOL SEARCHES BY NEIGHBORHOOD Neighborhoods are organized in alphabetical order and colors shown on the map.

- Bellaire-Puritas
- Broadway-Slavic Village
- Brooklyn Centre
- Buckeye-Shaker Square
- Buckeye-Woodhill
- Central
- Clark-Fulton
- Collinwood-Nottingham
- Cudell
- Cuyahoga Valley
- Detroit Shoreway
- Downtown
- Edgewater
- Euclid-Green
- Fairfax
- Glenville
- Goodrich-Kirtland Park

- Hopkins
- Hough
- Jefferson
- Kamm's
- Kinsman
- Lee-Harvard
- Lee-Seville
- Mount Pleasant
- North Shore Collinwood
- Ohio City
- Old Brooklyn
- St.Clair-Superior
- Stockyards
- Tremont
- Union-Miles
- University
- West Boulevard

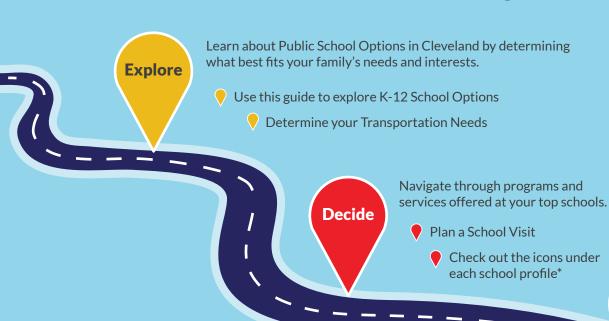
Use the QR Codes listed next to an individual school to visit its page on the Cleveland Transformation Alliance website. On these pages, you can click "**Get Directions**" to find your path to this school by **walking**, **driving**, **biking**, **or using RTA**.



For personalized assistance, please contact the Alliance at 216.592.2303 or complete the Family Referral Form at: https://mycleschool.org/refer-afamily/

USING THIS GUIDE

HOW TO USE THE SCHOOL QUALITY GUIDE



Understand registration requirements, meet important deadlines, gather the necessary enrollment documents, and apply to your best-fit school.

- Contact the school or;
 - Work with a CTA Navigator**

*ICON KEY



Activities



Affinity Program





Art School



Before Care



Criteria School





Montessori

SYC!

Say Yes School



Extracurriculars



Gifted Program





Nurse





Single Gender



Special Ed Classrooms



Special Partnerships



STEM

**Navigator: A CTA navigator creates a flexible approach that helps build partnerships among families, schools, and communities to increase student academic success. A navigator is a person who will listen, make connections, collaborate, inform, and help bridge communication and understanding, to help families make informed school choice decisions. Their primary responsibility is to assist families in navigating school options and guide families in deciding which school best meets their children's needs and interests.

Apply

School Choice Options: The School Choice Options report provides readers with an understanding of the number of students who are partaking in enrollment options other than their own district of residence. The data does not reflect the quantity or quality of options within each category.

Attendance Rate: The student attendance rate reports the aggregate percent of time the enrolled students in a school or district are in attendance over the course of a school year. This data point is reported on the school and district report cards for informational purposes only and does not directly factor into the component ratings.

Dropout prevention and credit recovery (DOP): can help students aged 16-21 earn high school credits and prepare students to move on to a certification program, apprenticeship, or two-year degree program. Enrolling students must be at least one grade level behind their age group or have experiences that prevent them from continuing at a traditional high school.

Achievement & Progress



Miscellaneous

Third Grade Reading
Proficiency: %
(Students meeting requirements for 4th grade)

Attendance Rate: %

ration Pate: %

Graduation Rate: %
Attendance Rate: %
College Going Rate: %
(Graduates enrolled in college within two years of high school)



Report Card Guide

UNDERSTANDING THE 2023 RATING SYSTEM

The 2023 State report card rating system used to evaluate district and school performance in Ohio highlights the introduction of an overall rating from 1 to 5 stars in half-star increments based on **five** components. This rating system aims to provide an accessible overview of educational performance, highlighting areas of success and those needing improvement.

Each key component evaluates different aspects of school performance:

Achievement Component evaluates how well students perform against state educational standards, primarily through their scores on state assessments. It looks at the overall mastery of the curriculum, indicating students' level of understanding in key subject areas.

Progress Component measures students' academic growth over time, regardless of their starting point. It assesses how much students have improved in their learning from one year to the next, focusing on the progress students make rather than just their final achievement levels.

Gap Closing Component evaluates how well schools are addressing the educational needs of all students, particularly focusing on reducing achievement gaps between different groups of students, ensuring equity in education and that all students have equal opportunities to succeed academically.

This involves analyzing achievement and progress disparities across different demographic groups, such as racial and ethnic groups, economically disadvantaged students, students with disabilities, and English language learners, to identify and address educational inequities.

Early Literacy Component assesses younger students' reading and writing skills, focusing on their proficiency in foundational literacy. It aims to ensure students are on track with their literacy development at an early age, which is crucial for their overall academic success.

Graduation Component assesses the percentage of students who successfully complete high school within four or five years. It reflects the effectiveness of a school's educational program in keeping students engaged and on track to graduate, highlighting the school's ability to prepare students for post-secondary success.

College, Career, Workforce, and Military Readiness Component in the report card guide is designed to evaluate how well schools prepare students for various post-graduation paths, including military service. For the 2023 report cards, this component is for informational purposes only and does not contribute to the overall rating of schools and districts. It aims to provide insights into students' readiness for life after high school in diverse areas, including military careers.

The Dropout Prevention and Recovery Report Cards evaluate schools based on their success in retaining students and facilitating their completion of high school. These report cards specifically measure the effectiveness of programs designed to prevent students from dropping out and support students in recovering and completing their education if they have previously left school.

ARTEMUS WARD

4315 West 140th St., Cleveland, OH 44135

Grades PreK-8 **Enrollment** 490 **School Type** District Operated By CMSD Sponsored By NA

Phone 216-838-6200 9:15 am - 4:05 pm Hours



















Star Rating



2022-2023 BY THE NUMBERS

Achievement



Ranked 55 of 109 Cleveland schools

Progress



Ranked 44 of 102 Cleveland schools

Population Diversity

Black, Non-Hispanic: 40% Hispanic: 28% Multiracial: 4.5%

White, Non-Hispanic: 23.7%

Asian: 3.7%

Miscellaneous

Third Grade Reading Proficiency: 53.3% (Students meeting requirements for 4th grade)

Attendance Rate: 88.5%

BARD HIGH SCHOOL EARLY **COLLEGE CLEVELAND**

13501 Terminal Ave., Cleveland, OH 44135

9-12 Grades **Enrollment** 364 **School Type** District Operated By CMSD Sponsored By NA

Phone 216-838-9700 Hours 9:00 am -3:30 pm















2022-2023 BY THE NUMBERS

Achievement



Ranked 5 of 42 Cleveland schools

Progress



Ranked 8 of 38 Cleveland schools

Population Diversity

Black, Non-Hispanic: 29.7% Hispanic: 36.5% Multiracial: 4.1%

White, Non-Hispanic: 24.5%

Asian: 3.8%

Miscellaneous

Graduation Rate: 94.9% Attendance Rate: 89.1% College Going Rate: 60.2% (Graduates enrolled in college within two years of high school)

CLARA E WESTROPP SCHOOL

19101 Puritas Ave. Cleveland, OH 44135

PreK-8 **Grades Enrollment** 381 School Type District Operated By **CMSD** Sponsored By NA

Phone 216-838-6250 7:35 am - 2:05 pm Hours



















2022-2023 BY THE NUMBERS

Achievement



Ranked 33 of 109 Cleveland schools

Progress



Ranked 55 of 102 Cleveland schools

Population Diversity

Black, Non-Hispanic: 38.1% Hispanic: 20.7% Multiracial: 4.7%

White, Non-Hispanic: 30.7%

Asian: 6%

Miscellaneous

Third Grade Reading Proficiency: 43.1% (Students meeting requirements for 4th grade)

Attendance Rate: 81.6%

CONSTELLATION SCHOOLS: PURITAS COMMUNITY ELEMENTARY

17720 Puritas Ave., Cleveland, OH 44135

K-4 Grades **Enrollment** 155 School Type Charter

Operated By ACCEL Schools Sponsored By ESC of Lake Erie West

Phone 216-688-0680 Hours 8:00 am - 3:15 pm





Star Rating



2022-2023 BY THE NUMBERS



Achievement

Ranked 22 of 109 Cleveland schools

Progress



Ranked 6 of 102 Cleveland schools

Population Diversity

Black, Non-Hispanic: 25.2% Hispanic: 31.9% Multiracial: 9.2%

White, Non-Hispanic: 23.3%

Asian: 10.4%

Miscellaneous

Third Grade Reading Proficiency: 57%

(Students meeting requirements for 4th grade)

Attendance Rate: 89.7%

CONSTELLATION SCHOOLS: PURITAS COMMUNITY MIDDLE

17720 Puritas Ave., Cleveland, OH 44135

5-8 Grades **Enrollment** 122 **School Type** Charter

Operated By ACCEL Schools Sponsored By Buckeye Community

Hope Foundation

Phone 216-251-1596 8:00 am - 3:15 pm Hours









2022-2023 BY THE NUMBERS





Achievement



Ranked 37 of 109 Cleveland schools

Progress



Ranked 98 of 102 Cleveland schools

Population Diversity

Black, Non-Hispanic: 23.8% Hispanic: 40.2%

Multiracial: 9%

White, Non-Hispanic: 19.7%

Asian: NC

Miscellaneous

Attendance Rate: 90.6%

CONSTELLATION SCHOOLS: WESTPARK COMMUNITY ELEMENTARY

16210 Lorain Ave., Cleveland, OH 44111

Grades K-4 228 **Enrollment** School Type Charter

Operated By ACCEL Schools Sponsored By ESC of Lake Erie West

216-688-0271 Phone 8:00 am - 3:15 pm Hours











2022-2023 BY THE NUMBERS

Achievement



Ranked 2 of 109 Cleveland schools

Progress



Ranked 15 of 102 Cleveland schools

Population Diversity

Black, Non-Hispanic: 13.7% Hispanic: 31%

Multiracial: 12.8%

White, Non-Hispanic: 40.7%

Asian: NC

Miscellaneous

Third Grade Reading Proficiency: 63.9% (Students meeting requirements for 4th grade)

Attendance Rate: 89.2%

CONSTELLATION SCHOOLS: WESTPARK COMMUNITY MIDDLE

16210 Lorain Ave., Cleveland, OH 44111

5-8 Grades **Enrollment** 144 School Type Charter

Operated By ACCEL Schools Sponsored By Buckeye Community

Hope Foundation

Phone 216-251-7200 8:00 am - 3:15 pm Hours











Star Rating



2022-2023 BY THE NUMBERS

Achievement



Ranked 12 of 109 Cleveland schools

Progress



Ranked 91 of 102 Cleveland schools

Population Diversity

Black, Non-Hispanic: 11.8% Hispanic: 30.6%

Multiracial: 9.7%

White, Non-Hispanic: 47.2%

Asian: NC

Miscellaneous

Attendance Rate: 88.8%

DOUGLAS MACARTHUR GIRLS' LEADERSHIP ACADEMY

4401 Valleyside Rd., Cleveland, OH 44135

Grades PreK-8 **Enrollment** 265 School Type District Operated By CMSD Sponsored By NA

Phone 216-838-8400 Hours 8:10 am - 3:10 pm













2022-2023 BY THE NUMBERS

Achievement



Ranked 4 of 109 Cleveland schools

Progress



Ranked 9 of 102 Cleveland schools

Population Diversity

Black, Non-Hispanic: 31.7% Hispanic: 18.9%

Multiracial: 6.4% White, Non-Hispanic: 29.4%

Asian: 12.8%

Miscellaneous

Third Grade Reading Proficiency: 66.6%

(Students meeting requirements for 4th grade)

Attendance Rate: 92.3%

GLOBAL AMBASSADORS LANGUAGE ACADEMY

13442 Lorain Ave., Cleveland, OH 44111

K-8 Grades **Enrollment** 294 **School Type** Charter Operated By NA

Sponsored By Buckeye Community

Phone 216-315-7942 8:30 am - 3:30 pm Hours







Star Rating



2022-2023 BY THE NUMBERS









Achievement



Ranked 6 of 109 Cleveland schools

Progress



Ranked 11 of 102 Cleveland schools

Population Diversity

Black, Non-Hispanic: 28.2% Hispanic: 40.1% Multiracial: 5.8%

White, Non-Hispanic: 19%

Asian: 6.1%

Miscellaneous

Third Grade Reading Proficiency: 62.7% (Students meeting requirements for 4th grade)

Attendance Rate: 91%

GARFIELD

3800 West 140th St., Cleveland, OH 44111

Grades K-8 **Enrollment** 570 **School Type** District Operated By CMSD Sponsored By NA

Phone 216-838-6300 8:35 am - 3:05 pm Hours





















2022-2023 BY THE NUMBERS

Achievement



Ranked 20 of 109 Cleveland schools

Progress



Ranked 19 of 102 Cleveland schools

Population Diversity

Black, Non-Hispanic: 33.7% Hispanic: 27.9%

Multiracial: 9.3% White, Non-Hispanic: 23.3%

Asian: 5.6%

Miscellaneous

Third Grade Reading Proficiency: 53% (Students meeting requirements for 4th grade)

Attendance Rate: 88.8%

JOHN MARSHALL SCHOOL OF **BUSINESS AND CIVIC LEADERSHIP**

3952 West 140th St., Cleveland, OH 44111

9-12 **Grades Enrollment** 449 School Type District **CMSD** Operated By Sponsored By NA

216-838-6050 Phone Hours 8:00 am - 3:00 pm







Star Rating











2022-2023 BY THE NUMBERS

Achievement



Ranked 19 of 42 Cleveland schools

Progress



Ranked 9 of 38 Cleveland schools

Population Diversity

Black, Non-Hispanic: 48.8% Hispanic: 24.5% Multiracial: 4.2%

White, Non-Hispanic: 17.4%

Asian: 5.3%

Miscellaneous

Graduation Rate: 86.3% Attendance Rate: 75.6% College Going Rate: 40.8% (Graduates enrolled in college within two years of high school)

JOHN MARSHALL SCHOOL OF **ENGINEERING**

3952 West 140th St., Cleveland, OH 44111

Grades 9-12 **Enrollment** 417 **School Type** District Operated By **CMSD** Sponsored By NA

Phone 216-838-6104 Hours 8:00 am - 3:00 pm













Achievement



Ranked 16 of 42 Cleveland schools

Progress



Ranked 32 of 38 Cleveland schools

Population Diversity

Black, Non-Hispanic: 32.4% Hispanic: 29.7% Multiracial: 6.5%

White, Non-Hispanic: 26.6%

Asian: 4.6%

Miscellaneous

2022-2023 BY THE NUMBERS

Graduation Rate: 72.4% Attendance Rate: 71.5% College Going Rate: 40.8% (Graduates enrolled in college within two years of high school)

JOHN MARSHALL SCHOOL OF INFORMATION TECHNOLOGY

3952 West 140th St., Cleveland, OH 44111

Grades 9-12
Enrollment 447
School Type Charter
Operated By CMSD
Sponsored By NA

Phone 216-838-6850 **Hours** 8:00 am - 3:00 pm



















2022-2023 BY THE NUMBERS

Achievement



Ranked 18 of 42 Cleveland schools

Progress



Ranked 38 of 38 Cleveland schools

Population Diversity

Black, Non-Hispanic: 36.7% Hispanic: 33.8% Multiracial: 2.9%

White, Non-Hispanic: 21.5%

Asian: 4.9%

Miscellaneous

Graduation Rate: 85.6% Attendance Rate: 73% College Going Rate: 31.3%

(Graduates enrolled in college within two years of

high school)

INNOVATION ACADEMY WEST

13111 Crossburn Ave., Cleveland, OH 44135

Grades K-8
Enrollment 122
School Type Charter

Operated By Charter School Specialists
Sponsored By St Aloysius Orphanage
Phone 216-772-1340
Hours 9:00 am -3:45 pm

















2022-2023 BY THE NUMBERS

Achievement



Ranked 47 of 109 Cleveland schools

Progress



Ranked 49 of 102 Cleveland schools

Population Diversity

Black, Non-Hispanic: 38.8% Hispanic: 23.3% Multiracial: NC

White, Non-Hispanic: 28.2%

Asian: NC

Miscellaneous

Third Grade Reading Proficiency: 59%

(Students meeting requirements for 4th grade)

Attendance Rate: 88.5%

NEW TECH WEST

11801 Worthington Ave., Cleveland, OH 44111

Grades 9-12 **Enrollment** 312 **School Type** District Operated By CMSD Sponsored By NA

216-838-8700 Phone Hours 8:00 am -2:30 pm

















Star Rating



2022-2023 BY THE NUMBERS

Achievement



Ranked 15 of 42 Cleveland schools

Progress



Ranked 24 of 38 Cleveland schools

Population Diversity

Black, Non-Hispanic: 31.1% Hispanic: 39.7%

Multiracial: 3.2%

White, Non-Hispanic: 23.7%

Asian: NC

Miscellaneous

Graduation Rate: 87.3% Attendance Rate: 71.9% College Going Rate: 38.7% (Graduates enrolled in college within two years

of high school)

NEWTON D BAKER SCHOOL

3690 West 159th St., Cleveland, OH 44111

Grades K-8 **Enrollment** 378 School Type District Operated By **CMSD** Sponsored By NA

Phone 216-838-6650 Hours 9:35 am - 4:05 pm









Star Rating







2022-2023 BY THE NUMBERS

Achievement



Ranked 33 of 109 Cleveland schools

Progress



Ranked 25 of 102 Cleveland schools

Population Diversity

Black, Non-Hispanic: 47.6% Hispanic: 15.9% Multiracial: 5.6%

White, Non-Hispanic: 25.7%

Asian: 4.5%

Miscellaneous

Third Grade Reading Proficiency: 54.4% (Students meeting requirements for 4th grade)

Attendance Rate: 87.9%

ORCHARD PARK ACADEMY

14440 Triskett Rd., Cleveland, OH 44111

Grades K-8**Enrollment** 264 School Type Charter

Operated By Forrester Education Sponsored By St. Aloysius Orphanage

Phone Hours



















2022-2023 BY THE NUMBERS

Achievement



Ranked 11 of 109 Cleveland schools

Progress



Ranked 21 of 102 Cleveland schools

Population Diversity

Black, Non-Hispanic: 41.7% Hispanic: 19.3% Multiracial: 10.6%

White, Non-Hispanic: 20.5%

Asian: 7.6%

Miscellaneous

Third Grade Reading Proficiency: 62.9% (Students meeting requirements for 4th grade)

Attendance Rate: 89%

RIVERSIDE SCHOOL

14601 Montrose Ave., Cleveland, OH 44111

Grades K-8 **Enrollment** 462 **School Type** District Operated By CMSD Sponsored By NA

216-838-6700 Phone 9:35 am - 4:05 pm Hours



















Star Rating



2022-2023 BY THE NUMBERS

Achievement



Ranked 15 of 109 Cleveland schools

Progress



Ranked 31 of 102 Cleveland schools

Population Diversity

Black, Non-Hispanic: 24.2% Hispanic: 15.4%

Multiracial: 4.8%

White, Non-Hispanic: 50.9%

Asian: 4.3%

Miscellaneous

Third Grade Reading Proficiency: 62.8% (Students meeting requirements for 4th grade)

Attendance Rate: 91.3%

ROBINSON G JONES ELEMENTARY SCHOOL

4550 West 150th St., Cleveland, OH 44135

Grades PreK-8 **Enrollment** 444 **School Type** District Operated By **CMSD** Sponsored By NA

Phone 216-838-6750 Hours 8:35 am -3:05 pm





Star Rating













2022-2023 BY THE NUMBERS

Achievement



Ranked 13 of 109 Cleveland schools

Progress



Ranked 29 of 102 Cleveland schools

Population Diversity

Black, Non-Hispanic: 36.5% Hispanic: 22.5%

Multiracial: 4.3%

White, Non-Hispanic: 31.1%

Asian: 5.2%

Miscellaneous

Third Grade Reading Proficiency: 60.7%

(Students meeting requirements for 4th grade)

Attendance Rate: 86.3%

THE SCHOOL OF ONE


13501 Terminal Ave., Cleveland, OH 44135

Grades 8 - 12Enrollment 284 School Type District Operated By **CMSD** Sponsored By NA

Phone 216-838-8850 Hours 8:00 am - 2:30 pm







Star Rating





2022-2023 BY THE NUMBERS

Achievement



Ranked 8 of 42 Cleveland schools

Progress



Ranked 23 of 38 Cleveland schools

Population Diversity

Black, Non-Hispanic: 57% Hispanic: 23.2% Multiracial: NC

White, Non-Hispanic: 16.5%

Asian: NC

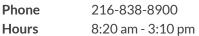
Miscellaneous

Graduation Rate: 62.5% Attendance Rate: 85.9% College Going Rate: 17.8% (Graduates enrolled in college within two years of high school)

VALLEY VIEW ELEMENTARY SCHOOL

17200 Valleyview Ave., Cleveland, OH 44135

Grades K-8 **Enrollment** 163 **School Type** District Operated By **CMSD** Sponsored By NA









Star Rating





2022-2023 BY THE NUMBERS

Achievement



Ranked 14 of 109 Cleveland schools

Progress



Ranked 20 of 102 Cleveland schools

Population Diversity

Black, Non-Hispanic: 50.9% Hispanic: 11.7% Multiracial: 10.4%

White, Non-Hispanic: 25.2%

Asian: NC

Miscellaneous

Third Grade Reading Proficiency: 55.9%

(Students meeting requirements for 4th grade)

Attendance Rate: 91%

WEST PARK ACADEMY

12913 Bennington Ave., Cleveland, OH 44135-3761

Grades K-8**Enrollment** 216 School Type Charter

Operated By ACCEL Schools

Sponsored By St. Aloysius Orphanage

216-251-5450 Phone Hours 8:00 am - 3:30 pm





Star Rating



2022-2023 BY THE NUMBERS

Achievement



Ranked 82 of 109 Cleveland schools

Progress



Ranked 89 of 102 Cleveland schools

Population Diversity

Black, Non-Hispanic: 30.6% Hispanic: 40.3%

Multiracial: 10.6%

White, Non-Hispanic: 17.1%

Asian: NC

Miscellaneous

Third Grade Reading Proficiency: 48.5% (Students meeting requirements for 4th grade)

Attendance Rate: 83.4%

ALBERT BUSHNELL HART

3900 East 75th St., Cleveland, OH 44105

Grades PreK-8
Enrollment 248
School Type District
Operated By CMSD
Sponsored By NA

Phone 216-838-4400 **Hours** 8:05 am - 3:05 pm

















Star Rating



2022-2023 BY THE NUMBERS

Achievement



Ranked 54 of 109 Cleveland schools

Progress



Ranked 78 of 102 Cleveland schools

Population Diversity

Black, Non-Hispanic: 78.6%

Hispanic: NC Multiracial: 5.2%

White, Non-Hispanic: 12.1%

Asian: NC

Miscellaneous

Third Grade Reading Proficiency: 58.3%

(Students meeting requirements for 4th grade)

Attendance Rate: 84.4%

BROADWAY ACADEMY

5004 Glazier Ave. Cleveland, OH 44127

Grades K-8
Enrollment 400
School Type Charter

Operated By ACCEL Schools

Sponsored By St. Aloysius Orphanage

Phone 216-271-7747 **Hours** 8:00 am - 4:00 pm









2022-2023 BY THE NUMBERS

Achievement



Ranked 21 of 109 Cleveland schools

Progress



Ranked 6 of 102 Cleveland schools

Population Diversity

Black, Non-Hispanic: 90.3% Hispanic: 4.5% Multiracial: 2.8%

White, Non-Hispanic: NC

Asian: NC

Miscellaneous

Third Grade Reading Proficiency: 44.1%

(Students meeting requirements for 4th grade)

Attendance Rate: 81.8%

CLEVELAND COLLEGE PREPARATORY SCHOOL

4906 Fleet Ave., Cleveland, OH 44105-3328

Grades K-8**Enrollment** 211 **School Type** Charter

Operated By ACCEL Schools Sponsored By Ohio Council of

Community Schools

Phone 216-341-1347 Hours 8:00 am - 3:30 pm





Star Rating



2022-2023 BY THE NUMBERS

Achievement



Ranked 61 of 109 Cleveland schools

Progress



Ranked 99 of 102 Cleveland schools

Population Diversity

Black, Non-Hispanic: 86.3% Hispanic: 6.2% Multiracial: 5.2%

White, Non-Hispanic: NC

Asian: NC

Miscellaneous

Third Grade Reading Proficiency: 52.9% (Students meeting requirements for 4th grade)

Attendance Rate: 81.9%

CONSTELLATION SCHOOLS: EASTSIDE ARTS ACADEMY

6700 Lansing Ave., Cleveland, OH 44105-3756

Grades PreK-8 **Enrollment** 112 School Type Charter

Phone

Hours

Operated By ACCEL Schools **Sponsored By** Buckeye Community

Hope Foundation 216-441-9830 8:00 am - 3:15 pm













Achievement **Progress**



Ranked 25 of 109 Cleveland schools



Ranked 32 of 102 Cleveland schools

Population Diversity

Black, Non-Hispanic: 55.4% Hispanic: 11.6% Multiracial: 16.1%

White, Non-Hispanic: 16.1%

Asian: NC

Miscellaneous

2022-2023 BY THE NUMBERS

Third Grade Reading Proficiency: 28.3% (Students meeting requirements for 4th grade)

Attendance Rate: 87.3%

HOPE ACADEMY NORTHCOAST

4310 East 71st St., Cleveland, OH 44105-5759

Grades K-8 **Enrollment** 333 School Type Charter

Operated By ACCEL Schools Sponsored By St. Aloysius

Orphanage

216-429-0232 Phone Hours 8:00 am - 3:30 pm





Star Rating



2022-2023 BY THE NUMBERS

Achievement

Progress

NC

Population Diversity

Third Grade Reading

Miscellaneous

Below Average Black, Non-Hispanic: NC Hispanic: NC

Proficiency: 59.8%

Ranked 81 of 109 Cleveland schools White, Non-Hispanic: 13.2%

Multiracial: NC

(Students meeting requirements for 4th grade)

Asian: NC

Attendance Rate: 81.6%

MOUND ELEMENTARY SCHOOL

5935 Ackley Rd., Cleveland, OH 44105-1162

PreK-8 Grades 378 Enrollment School Type District Operated By CMSD Sponsored By NA

216-838-1650 Phone 8:35 am - 3:05 pm Hours







Star Rating







2022-2023 BY THE NUMBERS

Achievement



Ranked 104 of 109 Cleveland schools

Progress



Ranked 86 of 102 Cleveland schools **Population Diversity**

Black, Non-Hispanic: 88.1%

Hispanic: 3.4% Multiracial: NC

White, Non-Hispanic: 7.4%

Asian: NC

Miscellaneous

Third Grade Reading Proficiency: 31.1%

(Students meeting requirements for 4th grade)

Attendance Rate: 79.7%

NORTHWEST SCHOOL OF THE ARTS

1441 West 116th St., Cleveland, OH 44102-23

Grades K-8 Enrollment 184 School Type Charter

Operated By ACCEL Schools
Sponsored By Ohio Council of

Community Schools

Phone 216-226-6800 **Hours** 8:00 am - 3:30 pm





Star Rating



2022-2023 BY THE NUMBERS

Achievement



Ranked 8 of 109 Cleveland schools

Progress



Ranked 10 of 102 Cleveland schools

Population Diversity

Black, Non-Hispanic: 44.6%

Hispanic: 24.5% Multiracial: 13%

White, Non-Hispanic: 18.5%

Asian: NC

Miscellaneous

Third Grade Reading Proficiency: 58.4%

(Students meeting requirements for 4th grade)

Attendance Rate: 83.3%

REGENT HIGH SCHOOL

5806 Broadway Ave., Cleveland, OH 44127

Grades 9-12 Enrollment 234 School Type Charter

Operated By Oakmont Education Sponsored By Educational Resource

Consultants of Ohio

Phone 216-512-0076 **Hours** 7:30 am - 11:30 am

and 12:00 pm - 4:00 pm

DROPOUT RECOVERY AND PREVENTION SCHOOL





Star Rating



2022-2023 BY THE NUMBERS

Achievement



Ranked 26 of 42 Cleveland schools

Progress

NC

Population Diversity

Black, Non-Hispanic: 84.2%

Hispanic: NC Multiracial: NC

White, Non-Hispanic: 10.3%

Asian: NC

Miscellaneous

Graduation Rate: 21.8% Attendance Rate: 34.9% College Going Rate: 8.8%

(Graduates enrolled in college within two years of

high school)

WARNER GIRLS LEADERSHIP **ACADEMY**

8315 Jeffries Ave., Cleveland, OH 44105-6558

PreK-8 **Grades Enrollment** 366 **School Type** District Operated By **CMSD** Sponsored By NA

Phone 216-838-8950 8:10 am - 3:10 pm Hours









Star Rating



2022-2023 BY THE NUMBERS













Achievement



Ranked 56 of 109 Cleveland schools

Progress



Ranked 24 of 102 Cleveland schools

Population Diversity

Black, Non-Hispanic: 91.3% Hispanic: NC

Multiracial: NC

White, Non-Hispanic: 3.8%

Asian: NC

Miscellaneous

Third Grade Reading Proficiency: 47.3%

(Students meeting requirements for 4th grade)

Attendance Rate: 86.9%

CLEVELAND ARTS AND SOCIAL SCIENCES ACADEMY

10701 Shaker Blvd., Cleveland, OH 44104

Grades K-8 **Enrollment** 277 School Type Charter

Operated By ACCEL Schools Sponsored By Ohio Council of

Community Schools

Phone 216-229-3000 Hours 8:00 am - 3:00 pm







Star Rating



2022-2023 BY THE NUMBERS







Achievement



Ranked 7 of 109 Cleveland schools

Progress



Ranked 1 of 102 Cleveland schools

Population Diversity

Black, Non-Hispanic: 95.7% Hispanic: NC Multiracial: NC White, Non-Hispanic: NC

Asian: NC

Miscellaneous

Third Grade Reading Proficiency: 60.1%

(Students meeting requirements for 4th grade) Attendance Rate: 85.9%

HARVEY RICE ELEMENTARY SCHOOL

2730 East 116th St., Cleveland, OH 44104

Grades PreK-8 **Enrollment** 470 School Type District Operated By CMSD Sponsored By NA

Phone 216-838-1500 Hours 7:35 am - 2:05 pm

















Star Rating



2022-2023 BY THE NUMBERS

Achievement

Below

Average

Progress

Population Diversity

Black, Non-Hispanic: 97.9%

Hispanic: NC Multiracial: NC

White, Non-Hispanic: NC

Asian: NC

Miscellaneous

Third Grade Reading Proficiency: 48.4% (Students meeting requirements for 4th grade)

Attendance Rate: 82.2%

Ranked 97 of 109 Cleveland schools NC.

THE INTERGENERATIONAL SCHOOL

11327 Shaker Blvd., Cleveland, OH 44104

Grades K-8 **Enrollment** 206 School Type Charter Operated By NA

Sponsored By ESC Lake Erie West 216-721-0120 Phone 8:00 am - 3:00 pm Hours















Star Rating



2022-2023 BY THE NUMBERS

Achievement



Ranked 27 of 109 Cleveland schools **Progress**



Ranked 73 of 102 Cleveland schools **Population Diversity**

Black, Non-Hispanic: 87.1% Hispanic: NC Multiracial: 7.2%

White, Non-Hispanic: NC

Asian: NC

Miscellaneous

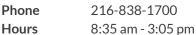
Third Grade Reading Proficiency: 61.4% (Students meeting requirements for 4th grade)

Attendance Rate: 90.1%

SUNBEAM

11800 Mount Overlook Ave., Cleveland, OH 44120

Grades K-8
Enrollment 443
School Type District
Operated By CMSD
Sponsored By NA























2022-2023 BY THE NUMBERS

Achievement



Ranked 103 of 109 Cleveland schools

Progress



Ranked 37 of 102 Cleveland schools

Population Diversity

Black, Non-Hispanic: 92.6%

Hispanic: NC Multiracial: NC

White, Non-Hispanic: 4.5%

Asian: NC

Miscellaneous

Third Grade Reading Proficiency: 43.3%

(Students meeting requirements for 4th grade)

Attendance Rate: 83.4%

WINGS ACADEMY

2450 Prospect Ave. East, Cleveland, OH 44115

Grades K-8
Enrollment 148
School Type Charter

Operated By The Genesis Group

& Associates LLC

Sponsored By CMSD

Phone 216-812-0244 **Hours** 8:00 am - 3:00 pm





Star Rating



2022-2023 BY THE NUMBERS

Achievement



Ranked 57 of 109 Cleveland schools

Progress



Ranked 51 of 102 Cleveland schools

Population Diversity

Black, Non-Hispanic: 98% Hispanic: NC Multiracial: NC White, Non-Hispanic: NC

Asian: NC

Miscellaneous

Third Grade Reading Proficiency: 23.1%

(Students meeting requirements for 4th grade)

Attendance Rate: 87.9%

CAMPUS INTERNATIONAL HIGH SCHOOL

3100 Chester Ave., Cleveland, OH 44114

Grades 9-12 **Enrollment** 275 **School Type** District Operated By CMSD Sponsored By NA

216-838-8100 Phone 8:35 am - 3:35 pm Hours







Star Rating









2022-2023 BY THE NUMBERS

Achievement



Ranked 21 of 42 Cleveland schools

Progress



Ranked 6 of 38 Cleveland schools

Population Diversity

Black, Non-Hispanic: 83.6% Hispanic: 6.5% Multiracial: NC

White, Non-Hispanic: 8%

Asian: NC

Miscellaneous

Graduation Rate: 86.4% Attendance Rate: 84.1% College Going Rate: NC

(Graduates enrolled in college within two years of

high school)

CAMPUS INTERNATIONAL SCHOOL

2160 Payne Ave., Cleveland, OH 44114

K-8 Grades 693 **Enrollment School Type** District Operated By CMSD Sponsored By NA

216-838-8000 Phone 8:10 am - 3:10 pm Hours





















Star Rating



2022-2023 BY THE NUMBERS

Achievement



Ranked 5 of 109 Cleveland schools

Progress



Ranked 12 of 102 Cleveland schools

Population Diversity

Black, Non-Hispanic: 64.6% Hispanic: 3.5%

Multiracial: 3.8%

White, Non-Hispanic: 23.7%

Asian: 4.2%

Miscellaneous

Third Grade Reading Proficiency: 71.5% (Students meeting requirements for 4th grade)

Attendance Rate: 92.7%

CLEVELAND HIGH SCHOOL FOR DIGITAL ARTS

1440 Lakeside Ave. East, Cleveland, OH 44114

9-12 Grades **Enrollment** 338 **School Type** District **CMSD** Operated By Sponsored By NA

Phone 216-838-9650 Hours 9:00 am - 3:30 pm



















2022-2023 BY THE NUMBERS

Achievement



Ranked 7 of 42 Cleveland schools

Progress



Ranked 7 of 38 Cleveland schools

Population Diversity

Black, Non-Hispanic: 77.5%

Hispanic: 10.1% Multiracial: NC

White, Non-Hispanic: 8.6%

Asian: NC

Miscellaneous

Graduation Rate: 75.5% Attendance Rate: 77.3% College Going Rate: 45.5% (Graduates enrolled in college within two years

of high school)

DAVIS AEROSPACE & MARITIME HIGH SCHOOL

1440 Lakeside Ave E, Cleveland, OH 44114

Grades 9-12 **Enrollment** 244 **School Type** District Operated By CMSD Sponsored By NA

216-838-2500 Phone 8:15 am - 3:15 pm Hours











2022-2023 BY THE NUMBERS

Achievement



Ranked 8 of 42 Cleveland schools

Progress



Ranked 15 of 38 Cleveland schools

Population Diversity

Black, Non-Hispanic: 56.1% Hispanic: 23.8% Multiracial: NC

White, Non-Hispanic: 16.4%

Asian: NC

Miscellaneous

Graduation Rate: 70.3% Attendance Rate: 75.4% College Going Rate: NC

(Graduates enrolled in college within two years of

high school)

DESIGN LAB @ HEALTH CAREERS

1740 East 32nd St., Cleveland, OH 44114

Grades 9 - 12**Enrollment** 35 **School Type** District Operated By CMSD Sponsored By NA

216-838-8150 Phone Hours 8:35 am - 3:05 pm







Star Rating



2022-2023 BY THE NUMBERS







Achievement

Progress



NC

Ranked 11 of 38 Cleveland schools

Population Diversity

Black, Non-Hispanic: 94.3%

Hispanic: NC Multiracial: NC

White, Non-Hispanic: NC

Asian: NC

Miscellaneous

Graduation Rate: 64.3% Attendance Rate: 79.8% College Going Rate: 37.3% (Graduates enrolled in college within two years

of high school)

INVICTUS HIGH SCHOOL

3122 Euclid Ave., Cleveland, OH 44115

Grades 9-12 **Enrollment** 315 School Type Charter Operated By NA

Sponsored By St. Aloysius

Orphanage

Phone 216-539-7200 Hours 8:00 am - 4:00 pm











DROPOUT RECOVERY AND PREVENTION SCHOOL

Star Rating



2022-2023 BY THE NUMBERS

Achievement

Progress



Ranked 28 of 42 Cleveland schools

NC

Population Diversity

Black, Non-Hispanic: 86.4%

Hispanic: 3.2% Multiracial: NC

White, Non-Hispanic: 9.2%

Asian: NC

Miscellaneous

Graduation Rate: 18.7% Attendance Rate: 33.5% College Going Rate: 10.8% (Graduates enrolled in college within two years

of high school)

MARION-STERLING ELEMENTARY SCHOOL

3033 Central Ave., Cleveland, OH 44115

Grades PreK-8 **Enrollment** 260 **School Type** District Operated By **CMSD** Sponsored By NA

Phone 216-838-1550 8:35 am - 3:05 pm Hours





















2022-2023 BY THE NUMBERS

Achievement



Ranked 85 of 109 Cleveland schools

Progress



Ranked 74 of 102 Cleveland schools

Population Diversity

Black, Non-Hispanic: 92.7% Hispanic: NC Multiracial: NC White, Non-Hispanic: NC

Asian: NC

Miscellaneous

Third Grade Reading Proficiency: 41.5% (Students meeting requirements for 4th grade) Attendance Rate: 84.8%

MC² STEM HIGH SCHOOL

601 Erieside Ave, Cleveland, OH 44104

Grades 9-12 241 **Enrollment School Type** District Operated By **CMSD** Sponsored By NA

216-838-8500 Phone 8:30 am - 4:00 pm Hours















Star Rating



2022-2023 BY THE NUMBERS

Achievement



Ranked 14 of 42 Cleveland schools

Progress



Ranked 19 of 38 Cleveland schools

Population Diversity

Black, Non-Hispanic: 79.3% Hispanic: 6.6% Multiracial: NC White, Non-Hispanic: 10%

Asian: NC

Miscellaneous

Graduation Rate: 88.6% Attendance Rate: 78.1% College Going Rate: 57% (Graduates enrolled in college within two years of high school)

PROMISE ACADEMY

1701 East 13th St., Cleveland, OH 44114

Grades 9-12 **Enrollment** 98 School Type Charter

Operated By

Sponsored By Buckeye Community

Hope Foundation

216-443-0500 Phone Hours 9:00 am - 3:00 pm





Star Rating



DROPOUT RECOVERY AND PREVENTION SCHOOL

Below Average

Achievement

Ranked 39 of 42 Cleveland schools **Progress**

NC

Population Diversity

Black, Non-Hispanic: 91.8%

Hispanic: NC Multiracial: NC

White, Non-Hispanic: NC

STEPSTONE ACADEMY

Asian: NC

Miscellaneous

2022-2023 BY THE NUMBERS

Graduation Rate: 12.9% Attendance Rate: 32% College Going Rate: 10.1% (Graduates enrolled in college within two years

of high school)

STEPSTONE ACADEMY

3328 Carnegie Ave., Cleveland, OH 44115

K-7 Grades 200 **Enrollment** School Type Charter Operated By NA

Sponsored By St. Aloysius 440-260-6400 Phone 8:00 am - 3:30 pm Hours









2022-2023 BY THE NUMBERS





Ranked 49 of 109 Cleveland schools **Progress**



Ranked 92 of 102 Cleveland schools **Population Diversity**

Black, Non-Hispanic: 93.5%

Hispanic: NC Multiracial: NC

White, Non-Hispanic: NC

Asian: NC

Miscellaneous

Third Grade Reading Proficiency: 66.5%

(Students meeting requirements for 4th grade)

Attendance Rate: 84.2%

THE SCHOOL OF ONE

The Foundry at MCPc Stad, 1831 Columbus Rd, Cleveland, OH, 44113

Grades 8 - 12**Enrollment** 284 School Type District Operated By **CMSD** Sponsored By NA

Phone 216-838-8850 8:00 am - 2:30 pm Hours



















2022-2023 BY THE NUMBERS

Achievement



Ranked 8 of 42 Cleveland schools

Progress



Ranked 23 of 38 Cleveland schools

Population Diversity

Black, Non-Hispanic: 57% Hispanic: 23.2%

Multiracial: NC

White, Non-Hispanic: 16.5%

Asian: NC

Miscellaneous

Graduation Rate: 62.5% Attendance Rate: 85.9% College Going Rate: 17.8% (Graduates enrolled in college within two years

of high school)

UNIVERSITY OF CLEVELAND PREPARATORY SCHOOL

1906 E 40th St, Cleveland, OH 44103

K-8 Grades **Enrollment** 185 School Type Charter

Operated By ACCEL Schools Sponsored By Ohio Council of

Community Schools

216-361-9720 Phone Hours 8:00 am - 3:30 pm





Star Rating



2022-2023 BY THE NUMBERS

Achievement



Ranked 76 of 109 Cleveland schools NC

Progress

Population Diversity

Black, Non-Hispanic: 91.4%

Hispanic: NC Multiracial: 5.9%

White, Non-Hispanic: NC

Asian: NC

Miscellaneous

Third Grade Reading Proficiency: 41.5%

(Students meeting requirements for 4th grade)

Attendance Rate: 78.5%

THANK YOU TO OUR SPONSORS

We extend our sincerest gratitude to our esteemed sponsors whose generous support has made this School Quality Guide possible. Your commitment to education is invaluable, and we are deeply thankful for your contribution.



Choose Canopy, Powered by DigitalC!
Superior home internet for Cleveland.
\$18/month - no gimmicks.

Please call 216-777-3859 to inquire about special pricing for scholars of the Cleveland Metropolitan School District.

FAMILIES:

Experience the home internet your scholars deserve!

- >> Fast Speeds
- >> Free Install
- >> No Fees
- >> No Price Hikes
- >> No Contracts

To Subscribe:

- >> Call 216-777-3859
- >> Scan the QR code
- >> Visit digitalc.org







Thanks to the support of volunteer mentors, True2U is able to serve all CMSD 8th graders so they can be true to themselves—now and in the future.

216-812-8700 | www.true2umentor.org true2u@neighborhoodleadership.org



ALFRED BENESCH

5393 Quincy Ave., Cleveland, OH 44104

Grades K-8 **Enrollment** 241 School Type District Operated By **CMSD** Sponsored By NA

Phone 216-838-1300 7:35 am - 2:55 pm Hours















Star Rating



2022-2023 BY THE NUMBERS

Achievement



Ranked 106 of 109 Cleveland schools

Progress



Ranked 78 of 102 Cleveland schools

Population Diversity

Black, Non-Hispanic: 95.9%

Hispanic: NC Multiracial: NC

White, Non-Hispanic: NC

Asian: NC

Miscellaneous

Third Grade Reading Proficiency: 50.3%

(Students meeting requirements for 4th grade)

Attendance Rate: 82.7%

CASTLE (CLEVELAND ACADEMY FOR SCHOLARSHIP TECHNOLOGY AND LEADERSHIP)

3950 Prospect Ave. East, Cleveland, OH 44115

Grades 9-12 **Enrollment** 320 School Type Charter

Operated By The Educational

Empowerment Group

Sponsored By Educational Resource Consultants of Ohio

216-583-5210

DROPOUT RECOVERY AND PREVENTION SCHOOL

Phone Hours 8:15 am - 1:43 pm





Star Rating



2022-2023 BY THE NUMBERS

Achievement



Ranked 40 of 42 Cleveland schools

Progress



Ranked 28 of 38 Cleveland schools

Population Diversity

Black, Non-Hispanic: 63.4% Hispanic: 8.8% Multiracial: 4.4%

White, Non-Hispanic: 23.4%

Asian: NC

Miscellaneous

Graduation Rate: 34.5% Attendance Rate: 56.7% College Going Rate: 6.2% (Graduates enrolled in college within two years of high school)

DIKE SCHOOL OF ARTS

2501 East 61st St., Cleveland, OH 44104

Grades PreK-8 **Enrollment** 328 **School Type** District Operated By **CMSD** Sponsored By NA

Phone 216-838-9150 Hours 9:35 am - 4:05 pm















Star Rating



2022-2023 BY THE NUMBERS

Achievement



Ranked 70 of 109 Cleveland schools

Progress



Ranked 74 of 102 Cleveland schools

Population Diversity

Black, Non-Hispanic: 97.9% Hispanic: NC Multiracial: NC White, Non-Hispanic: NC

Asian: NC

Miscellaneous

Third Grade Reading Proficiency: 44.4% (Students meeting requirements for 4th grade)

Attendance Rate: 86.9%

EAST TECHNICAL HIGH SCHOOL

2439 East 55th St., Cleveland, OH 44104

Grades 9-12 **Enrollment** 413 **School Type** District Operated By CMSD Sponsored By NA

216-838-1000 **Phone** 8:35 am - 3:05 pm Hours

















Star Rating



2022-2023 BY THE NUMBERS

Achievement



Ranked 36 of 42 Cleveland schools

Progress



Ranked 18 of 38 Cleveland schools

Population Diversity

Black, Non-Hispanic: 89.3% Hispanic: NC Multiracial: NC White, Non-Hispanic: 6.1% Asian: NC

Miscellaneous

Graduation Rate: 52.9% Attendance Rate: 54.9% College Going Rate: 28% (Graduates enrolled in college within two years of high school)

GEORGE WASHINGTON CARVER

2200 East 55th St., Cleveland, OH 44103

Grades PreK-8 379 **Enrollment** School Type District Operated By **CMSD** Sponsored By NA

Phone 216-838-1450 9:35 am - 4:05 pm Hours





















2022-2023 BY THE NUMBERS

Achievement



Ranked 89 of 109 Cleveland schools

Progress



Ranked 53 of 102 Cleveland schools

Population Diversity

Black, Non-Hispanic: 94.2% Hispanic: NC

Multiracial: NC

White, Non-Hispanic: NC

Asian: NC

Miscellaneous

Third Grade Reading Proficiency: 55.7%

Deorge Washington Darver

(Students meeting requirements for 4th grade)

Attendance Rate: 84.1%

MARION-STERLING ELEMENTARY SCHOOL

3033 Central Ave., Cleveland, OH 44115

Grades PreK-8 **Enrollment** 260 **School Type** District Operated By CMSD Sponsored By NA

Phone 216-838-1550 Hours 8:35 am - 3:05 pm



















2022-2023 BY THE NUMBERS

Achievement



Ranked 85 of 109 Cleveland schools

Progress



Ranked 74 of 102 Cleveland schools

Population Diversity

Black, Non-Hispanic: 92.7% Hispanic: NC Multiracial: NC

White, Non-Hispanic: NC

Asian: NC

Miscellaneous

Third Grade Reading Proficiency: 41.5% (Students meeting requirements for 4th grade) Attendance Rate: 84.8%

THE SCHOOL OF ONE

2439 East 55th St., Cleveland, OH 44104

Grades 8–12
Enrollment 284
School Type District
Operated By CMSD
Sponsored By NA

Phone 216-838-8850 **Hours** 8:00 am - 2:30 pm













2022-2023 BY THE NUMBERS

Achievement



Ranked 8 of 42 Cleveland schools

Progress



Ranked 23 of 38 Cleveland schools

Population Diversity

Black, Non-Hispanic: 57%

Hispanic: 23.2% Multiracial: NC

White, Non-Hispanic: 16.5%

Asian: NC

Miscellaneous

Graduation Rate: 62.5%
Attendance Rate: 85.9%
College Going Rate: 17.8%
(Graduates enrolled in college within two years

of high school)





Keeping our community strong takes an ongoing commitment from everyone who calls it home. We're proud to thank all of those who set the example and help lead the way forward.

pnc.com



©2024 The PNC Financial Services Group, Inc. All rights reserved. PNC Bank, National Association. **Member FDIC** CON PDF 1221-018-1951005

COLLINWOOD HIGH SCHOOL

15210 Saint Clair Ave., Cleveland, OH 44110

Grades 9-12 **Enrollment** 304 School Type District Operated By **CMSD** Sponsored By NA

Phone 216-838-0500 8:00 am - 2:30 pm Hours







Star Rating



2022-2023 BY THE NUMBERS

Achievement



Ranked 30 of 42 Cleveland schools

Progress



Ranked 26 of 38 Cleveland schools

Population Diversity

Black, Non-Hispanic: 95.7% Hispanic: NC

Multiracial: NC

White, Non-Hispanic: NC

Asian: NC

Miscellaneous

Graduation Rate: 50% Attendance Rate: 62.3% College Going Rate: 23.9% (Graduates enrolled in college within two years

COLLINWOOD

of high school)

EAST ACADEMY

15720 Kipling Ave., Cleveland, OH 44110

Grades K-8 269 Enrollment School Type Charter

Operated By ACCEL Schools

Sponsored By St. Aloysius Orphanage

Phone 216-383-1214 Hours 8:10 am - 3:30 pm





Star Rating



2022-2023 BY THE NUMBERS

Achievement

Progress

Population Diversity

Black, Non-Hispanic: 93.3%

Hispanic: NC

Multiracial: 4.1%

White, Non-Hispanic: NC

Asian: NC

Miscellaneous

Third Grade Reading Proficiency: 59.8%

(Students meeting requirements for 4th grade)

Attendance Rate: 78.7%



Ranked 75 of 109 Cleveland schools NC

EAST CLARK

885 East 146th St., Cleveland, OH 44110

Grades PreK-8 **Enrollment** 196 School Type District Operated By **CMSD** Sponsored By NA

Phone 216-838-0650 7:35 am - 2:05 pm Hours









2022-2023 BY THE NUMBERS



Achievement



Ranked 77 of 109 Cleveland schools

Progress



Ranked 76 of 102 Cleveland schools

Population Diversity

Black, Non-Hispanic: 93.9% Hispanic: NC Multiracial: NC

White, Non-Hispanic: NC

Asian: NC

Miscellaneous

Third Grade Reading Proficiency: 47.2% (Students meeting requirements for 4th grade)

Attendance Rate: 79%

EUCLID PARK ELEMENTARY SCHOOL

17914 Euclid Ave., Cleveland, OH 44112

Grades K-8 **Enrollment** 298 **School Type** District Operated By **CMSD** Sponsored By NA

216-838-0700 Phone 7:05 am -2:05 pm Hours











2022-2023 BY THE NUMBERS

Achievement



Ranked 40 of 109 Cleveland schools

Progress



Ranked 96 of 102 Cleveland schools

Population Diversity

Black, Non-Hispanic: 97% Hispanic: NC Multiracial: NC White, Non-Hispanic: NC

Asian: NC

Miscellaneous

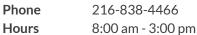
Third Grade Reading Proficiency: 52.1% (Students meeting requirements for 4th grade)

Attendance Rate: 84.5%

GINN ACADEMY

655 East 162nd St., Cleveland, OH 44110

Grades 9-12 **Enrollment** 327 School Type District Operated By **CMSD** Sponsored By NA















Star Rating



2022-2023 BY THE NUMBERS

Achievement



Ranked 29 of 42 Cleveland schools

Progress



Ranked 10 of 38 Cleveland schools

Population Diversity

Black, Non-Hispanic: 97.2%

Hispanic: NC Multiracial: NC

White, Non-Hispanic: NC

Asian: NC

Miscellaneous

Graduation Rate: 83.3% Attendance Rate: 84.5% College Going Rate: 43.5% (Graduates enrolled in college within two years

of high school)

HANNAH GIBBONS-NOTTINGHAM **ELEMENTARY SCHOOL**

1401 Larchmont Rd., Cleveland, OH 44110

Grades K-8 **Enrollment** 249 School Type District Operated By **CMSD** Sponsored By NA

216-838-0750 Phone Hours 9:35 am - 4:05 pm







Star Rating







2022-2023 BY THE NUMBERS



Achievement

Ranked 80 of 109 Cleveland schools

Progress



Ranked 78 of 102 Cleveland schools

Population Diversity

Black, Non-Hispanic: 92.4% Hispanic: NC Multiracial: NC

White, Non-Hispanic: NC

Asian: NC

Miscellaneous

Third Grade Reading Proficiency: 43.7%

(Students meeting requirements for 4th grade)

Attendance Rate: 86.5%

BELLA ACADEMY OF EXCELLENCE

19114 Bella Dr., Cleveland, OH 44119

Grades K-6 174 **Enrollment** School Type Charter

Operated By Imagine Schools, Inc. Sponsored By St. Aloysius Orphanage

Phone 216-481-1500 Hours 8:30 am - 4:00 pm





Star Rating



2022-2023 BY THE NUMBERS



Achievement

Ranked 39 of 109 Cleveland schools

Progress



Ranked 13 of 102 Cleveland schools

Population Diversity

Black, Non-Hispanic: 92% Hispanic: NC Multiracial: NC White, Non-Hispanic: NC

Asian: NC

Miscellaneous

Third Grade Reading Proficiency: 61.9% (Students meeting requirements for 4th grade)

Attendance Rate: 91.7%

KENNETH W CLEMENT BOYS' LEADERSHIP ACADEMY

14311 Woodworth Ave., Cleveland, OH 44112

PreK-8 Grades **Enrollment** 171 **School Type** District Operated By CMSD Sponsored By NA

Phone 216-838-8800 8:35 am -3:05 pm Hours









Star Rating













Achievement



Ranked 35 of 109 Cleveland schools

Progress



Ranked 34 of 102 Cleveland schools

Population Diversity

Black, Non-Hispanic: 94.7% Hispanic: NC Multiracial: NC White, Non-Hispanic: NC Asian: NC

Miscellaneous

2022-2023 BY THE NUMBERS

Third Grade Reading Proficiency: 46.9% (Students meeting requirements for 4th grade)

Attendance Rate: 87.7%

LAKE ERIE COLLEGE PREPARATORY SCHOOL

14405 Saint Clair Ave., Cleveland, OH 44110

Grades K-8 Enrollment 277 School Type Charter

Operated By ACCEL Schools Sponsored By Ohio Council of

Community Schools

Phone 216-453-4556 **Hours** 7:30 am - 4:00 pm





Star Rating



2022-2023 BY THE NUMBERS

Achievement



Ranked 38 of 109 Cleveland schools **Progress**



Ranked 5 of 102 Cleveland schools **Population Diversity**

Black, Non-Hispanic: 93.9% Hispanic: NC

Multiracial: NC

White, Non-Hispanic: NC

Asian: NC

Miscellaneous

Third Grade Reading Proficiency: 46.3%

(Students meeting requirements for 4th grade)

Attendance Rate: 84%

LAKESHORE INTERGENERATIONAL SCHOOL

18025 Marcella Rd., Cleveland, OH 44119

Grades K-8
Enrollment 176
School Type Charter
Operated By NA
Sponsored By CMSD

Phone 216-586-3872 **Hours** 8:00 am - 3:00 pm





Star Rating



2022-2023 BY THE NUMBERS

Achievement



Ranked 50 of 109 Cleveland schools **Progress**



Ranked 100 of 102 Cleveland schools **Population Diversity**

Black, Non-Hispanic: 89.8%

Hispanic: NC Multiracial: NC

White, Non-Hispanic: NC

Asian: NC

Miscellaneous

Third Grade Reading Proficiency: 51.9%

(Students meeting requirements for 4th grade) $\,$

Attendance Rate: 88.2%

MEMORIAL SCHOOL

410 East 152nd St., Cleveland, OH 44110

Grades PreK-8 **Enrollment** 377 School Type District Operated By CMSD Sponsored By NA

Phone 216-838-0850 Hours 7:35 am - 2:05 pm















Star Rating



2022-2023 BY THE NUMBERS

Achievement



Ranked 32 of 109 Cleveland schools

Progress



Ranked 2 of 102 Cleveland schools

Population Diversity

Black, Non-Hispanic: 94.2% Hispanic: NC

Multiracial: NC

White, Non-Hispanic: NC

Asian: NC

Miscellaneous

Third Grade Reading Proficiency: 45.9%

(Students meeting requirements for 4th grade)

Attendance Rate: 84.8%

OLIVER HAZARD PERRY ELEMENTARY SCHOOL

18400 Schenely Ave., Cleveland, OH 44119

Grades PreK-8 **Enrollment** 308 **School Type** District Operated By CMSD Sponsored By NA

Phone 216-838-0900 7:35 am - 2:05 pm Hours























2022-2023 BY THE NUMBERS

Achievement



Ranked 87 of 109 Cleveland schools

Progress



Ranked 38 of 102 Cleveland schools

Population Diversity

Black, Non-Hispanic: 94.5% Hispanic: NC Multiracial: NC

White, Non-Hispanic: NC

Asian: NC

Miscellaneous

Third Grade Reading Proficiency: 37.1%

(Students meeting requirements for 4th grade)

Attendance Rate: 87.1%

THE SCHOOL OF ONE

15210 Saint Clair Ave., Cleveland, OH 44110

Grades 8 - 12**Enrollment** 284 **School Type** District Operated By **CMSD** Sponsored By NA

216-838-8850 **Phone** Hours 8:00 am - 2:30 pm











2022-2023 BY THE NUMBERS









Achievement



Ranked 8 of 42 Cleveland schools **Progress**



Ranked 23 of 38 Cleveland schools **Population Diversity**

Black, Non-Hispanic: 57%

Hispanic: 23.2% Multiracial: NC

White, Non-Hispanic: 16.5%

Asian: NC

Miscellaneous

Graduation Rate: 62.5% Attendance Rate: 85.9% College Going Rate: 17.8% (Graduates enrolled in college within two years

of high school)

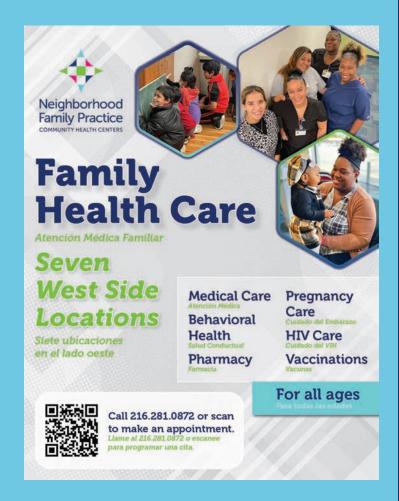
Commitment Accountability Respect Excellence Safety





CMHA proudly supports the Cleveland Transformation Alliance and their dedication to quality education for our community.

(216) 348-5000 | www.cmha.net | @CuyahogaHousing



ALMIRA

3375 W 99th St, Cleveland, OH 44102

Grades PreK-8
Enrollment 504
School Type District
Operated By CMSD
Sponsored By NA

Phone 440-838-6150 **Hours** 8:35 am - 3:05 pm





















2022-2023 BY THE NUMBERS

Achievement



Ranked 70 of 109 Cleveland schools

Progress



Ranked 54 of 102 Cleveland schools

Population Diversity

Black, Non-Hispanic: 36.3% Hispanic: 37.3%

Multiracial: 5.6%

White, Non-Hispanic: 19.4%

Asian: NC

Miscellaneous

Third Grade Reading Proficiency: 43.8% (Students meeting requirements for 4th grade)

Attendance Rate: 83.1%

BREAKTHROUGH SCHOOLS: VILLAGE PREPARATORY SCHOOL WILLARD

9401 Willard Ave., Cleveland, OH 44102

Grades K-8
Enrollment 507
School Type Charter

Operated By Breakthrough Schools

Sponsored By CMSD

Phone 216-586-3892 **Hours** 8:00 am - 2:15 pm

















Star Rating



2022-2023 BY THE NUMBERS

Achievement



Ranked 28 of 109 Cleveland schools

Progress



Ranked 46 of 102 Cleveland schools

Population Diversity

Black, Non-Hispanic: 63.1% Hispanic: 20.9% Multiracial: 7.9%

White, Non-Hispanic: 6.3%

Asian: NC

Miscellaneous

Third Grade Reading Proficiency: 58.2% (Students meeting requirements for 4th grade)

Attendance Rate: 88.1%

CONSTELLATION SCHOOLS: MADISON **COMMUNITY ELEMENTARY**

2015 West 95th St., Cleveland, OH 44102

Grades K-8 **Enrollment** 207 School Type Charter

Operated By **ACCEL Schools** Sponsored By ESC of Lake Erie West

Phone 216-651-5212 8:00 am - 3:15 pm Hours









2022-2023 BY THE NUMBERS

Achievement



Ranked 85 of 109 Cleveland schools

Progress



Ranked 90 of 102 Cleveland schools

Population Diversity

Black, Non-Hispanic: 22.2% Hispanic: 43.5%

Multiracial: 13.5%

White, Non-Hispanic: 20.3%

Asian: NC

Miscellaneous

Third Grade Reading Proficiency: 44.4%

(Students meeting requirements for 4th grade)

Attendance Rate: 88.6%

CONSTELLATION SCHOOLS: WESTSIDE **COMMUNITY SCHOOL OF THE ARTS**

3727 Bosworth Rd., Cleveland, OH 44111

Grades K-8 **Enrollment** 189 School Type Charter

Operated By ACCEL Schools **Sponsored By** Buckeye Community

Hope Foundation

Phone 216-688-1900 8:00 am - 3:15 pm Hours







Star Rating



2022-2023 BY THE NUMBERS

Achievement



Ranked 67 of 109 Cleveland schools

Progress



Ranked 71 of 102 Cleveland schools

Population Diversity

Black, Non-Hispanic: 30.2% Hispanic: 37.6% Multiracial: 6.3%

White, Non-Hispanic: 24.3%

Asian: NC

Miscellaneous

Third Grade Reading Proficiency: 38.3%

(Students meeting requirements for 4th grade)

Attendance Rate: 85.6%

HALLE

7901 Halle Ave., Cleveland, OH 44102

PreK-8 **Grades Enrollment** 486 School Type District Operated By CMSD Sponsored By NA

216-838-6350 Phone Hours 9:35 am - 4:05 pm





Star Rating



2022-2023 BY THE NUMBERS

Achievement



Ranked 93 of 109 Cleveland schools

Progress



Ranked 69 of 102 Cleveland schools

Population Diversity

Black, Non-Hispanic: 48.6% Hispanic: 22.2%

Multiracial: 5.3%

White, Non-Hispanic: 23%

Asian: NC

Miscellaneous

Third Grade Reading Proficiency: 35%

(Students meeting requirements for 4th grade)

Attendance Rate: 84.4%

LAKE ERIE INTERNATIONAL **HIGH SCHOOL**

11650 Detroit Ave., Cleveland, OH 44102

Grades 9-12 186 **Enrollment School Type** Charter Operated By EEG

Sponsored By Charter School Specialists

216-539-7229 Phone

7:30 am - 4:00 pm (two Hours

sessions)







Star Rating



DROPOUT RECOVERY AND PREVENTION SCHOOL

Achievement



Ranked 42 of 42 Cleveland schools **Progress**

NC

Population Diversity

Black, Non-Hispanic: 33.9% Hispanic: 19.4%

Multiracial: 10.8%

White, Non-Hispanic: 35.5%

Asian: NC

Miscellaneous

2022-2023 BY THE NUMBERS

of high school)

Graduation Rate: 23.9% Attendance Rate: 33.5% College Going Rate: 7.9% (Graduates enrolled in college within two years

LOUISA MAY ALCOTT ELEMENTARY **SCHOOL**

10308 Baltic Rd., Cleveland, OH 44102

K-5 Grades **Enrollment** 184 School Type District Operated By **CMSD** Sponsored By NA











Star Rating



2022-2023 BY THE NUMBERS



Achievement



Ranked 29 of 109 Cleveland schools

Progress



Ranked 68 of 102 Cleveland schools

Population Diversity

Black, Non-Hispanic: 58.2% Hispanic: 8.7%

Multiracial: NC

White, Non-Hispanic: 26.1%

Asian: NC

Miscellaneous

Third Grade Reading Proficiency: 55.9%

(Students meeting requirements for 4th grade)

Attendance Rate: 88.5%

MARION C SELTZER ELEMENTARY **SCHOOL**

1468 West 98th St., Cleveland, OH 44102

Grades PreK-8 **Enrollment** 371 School Type District Operated By **CMSD** Sponsored By NA

Phone 216-838-6550 Hours 9:35 am - 4:05 pm







Star Rating







2022-2023 BY THE NUMBERS







Achievement



Ranked 68 of 109 Cleveland schools

Progress



Ranked 50 of 102 Cleveland schools

Population Diversity

Black, Non-Hispanic: 46.9% Hispanic: 30.5%

Multiracial: 4%

White, Non-Hispanic: 16.7%

Asian: NC

Miscellaneous

Third Grade Reading Proficiency: 54.6%

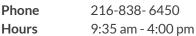
(Students meeting requirements for 4th grade)

Attendance Rate: 89.1%

MARY CHURCH TERRELL

3595 Bosworth Rd., Cleveland, OH 44111

Grades Pre K-8 **Enrollment** 224 School Type District Operated By CMSD Sponsored By NA























2022-2023 BY THE NUMBERS

Achievement



Ranked 24 of 109 Cleveland schools

Progress



Ranked 45 of 102 Cleveland schools

Population Diversity

Black, Non-Hispanic: 37.1% Hispanic: 26.8%

Multiracial: 8.5%

White, Non-Hispanic: 23.7%

Asian: 4.5%

Miscellaneous

Third Grade Reading Proficiency: 62.9%

(Students meeting requirements for 4th grade)

Attendance Rate: 95.1%

WILBUR WRIGHT SCHOOL

11005 Parkhurst Dr., Cleveland, OH 44111

Grades Pre K-8 **Enrollment** 497 **School Type** District Operated By CMSD Sponsored By NA

216-838-6800 Phone 7:35 am - 2:05 pm Hours





















2022-2023 BY THE NUMBERS

Achievement



Ranked 62 of 109 Cleveland schools

Progress



Ranked 63 of 102 Cleveland schools

Population Diversity

Black, Non-Hispanic: 43.9% Hispanic: 21.9%

Multiracial: 5.8%

White, Non-Hispanic: 26.2%

Asian: NC

Miscellaneous

Third Grade Reading Proficiency: 50.7% (Students meeting requirements for 4th grade)

Attendance Rate: 84.2%

JOSEPH M GALLAGHER SCHOOL

4016 Woodbine Ave, Cleveland, OH 44113

K-8 Grades **Enrollment** 647 School Type District Operated By **CMSD** Sponsored By NA

216-838-6400 Phone Hours 8:35 am -3:05 pm



















2022-2023 BY THE NUMBERS

Achievement



Ranked 41 of 109 Cleveland schools

Progress



Ranked 33 of 102 Cleveland schools

Population Diversity

Black, Non-Hispanic: 43% Hispanic: 38.3%

Multiracial: NC

White, Non-Hispanic: 11.3%

Asian: 6.5%

Miscellaneous

Third Grade Reading Proficiency: 52.8%

(Students meeting requirements for 4th grade)

Attendance Rate: 89.8%

WAVERLY ELEMENTARY SCHOOL

1805 West 57th St., Cleveland, OH 4410

Grades K-12 **Enrollment** 297 **School Type** District Operated By CMSD Sponsored By NA

Phone 216-838-7550 Hours 9:35 am - 4:05 pm











Star Rating



2022-2023 BY THE NUMBERS

Achievement



Ranked 89 of 109 Cleveland schools

Progress



Ranked 78 of 102 Cleveland schools

Population Diversity

Black, Non-Hispanic: 62% Hispanic: 18.5%

Multiracial: 5.1%

White, Non-Hispanic: 12.1%

Asian: NC

Miscellaneous

Third Grade Reading Proficiency: 46.8%

(Students meeting requirements for 4th grade)

Attendance Rate: 84%

GARRETT MORGAN SCHOOL OF ENGINEERING & INNOVATION

4600 Detroit Ave., Cleveland, OH 44102

Grades 9-12 **Enrollment** 411 School Type District Operated By CMSD Sponsored By NA

216-838-3550 Phone Hours 8:25 am - 3:25 pm





Star Rating



2022-2023 BY THE NUMBERS

Achievement



Ranked 10 of 42 Cleveland schools

Progress



Ranked 22 of 38 Cleveland schools

Population Diversity

Black, Non-Hispanic: 54.7% Hispanic: 29%

Multiracial: 3.2%

White, Non-Hispanic: 11.9%

Asian: NC

Miscellaneous

Graduation Rate: 59.3% Attendance Rate: 74.1% College Going Rate: 25.6% (Graduates enrolled in college within two years

of high school)

GARRETT MORGAN SCHOOL OF LEADERSHIP & INNOVATION

4600 Detroit Ave., Cleveland, OH 44102

Grades 9-11 **Enrollment** 340 School Type District Operated By CMSD Sponsored By NA

Phone 216-838-3500 8:25 am - 3:25 pm Hours





















2022-2023 BY THE NUMBERS

Achievement



Ranked 24 of 42 Cleveland schools

Progress



Ranked 35 of 38 Cleveland schools

Population Diversity

Black, Non-Hispanic: 62.9% Hispanic: 23.8%

Multiracial: NC

White, Non-Hispanic: 11.5%

Asian: NC

Miscellaneous

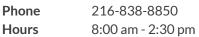
Attendance Rate: 74.4%

FAIRFAX

THE SCHOOL OF ONE

6705 Detroit Ave, Cleveland, OH 44102

Grades 8 - 12**Enrollment** 284 School Type District Operated By **CMSD** Sponsored By NA



















2022-2023 BY THE NUMBERS

Achievement



Ranked 8 of 42 Cleveland schools

Progress



Ranked 23 of 38 Cleveland schools

Population Diversity

Black, Non-Hispanic: 57% Hispanic: 23.2% Multiracial: NC

White, Non-Hispanic: 16.5%

Asian: NC

Miscellaneous

Graduation Rate: 62.5% Attendance Rate: 85.9% College Going Rate: 17.8% (Graduates enrolled in college within two years

of high school)

BOLTON

9803 Quebec Ave., Cleveland, OH 44106

Grades PreK-8 **Enrollment** 205 **School Type** District Operated By **CMSD** Sponsored By NA

Phone 216-838-1200 Hours 9:35 am - 4:05 pm















2022-2023 BY THE NUMBERS

Achievement



Ranked 107 of 109 Cleveland schools

Progress



Ranked 78 of 102 Cleveland schools

Population Diversity

Black, Non-Hispanic: 96.1% Hispanic: NC Multiracial: NC

White, Non-Hispanic: NC

Asian: NC

Miscellaneous

Third Grade Reading Proficiency: 40.9%

(Students meeting requirements for 4th grade)

Attendance Rate: 80.8%

SMART ACADEMY

4351 East 131st St., Garfield Heights, OH 44105

K-4 Grades 95 **Enrollment** School Type Charter Operated By

Sponsored By Buckeye Community

Phone 216-714-3801 Hours 8:15 am - 2:45 pm





Star Rating



2022-2023 BY THE NUMBERS

Achievement



Ranked 83 of 109 Cleveland schools

Progress



Ranked 35 of 102 Cleveland schools

Population Diversity

Black, Non-Hispanic: 90.5% Hispanic: NC Multiracial: NC

White, Non-Hispanic: NC

Asian: NC

Miscellaneous

Third Grade Reading Proficiency: 40.5% (Students meeting requirements for 4th grade)

Attendance Rate: 88.6%

CITIZENS LEADERSHIP ACADEMY EAST

12523 Woodside Ave., Cleveland, OH 44108

Grades K-8 596 **Enrollment School Type** Charter

Operated By Breakthrough Public

Schools

Sponsored By CMSD

Phone 216-367-9392 Hours 8:00 am - 2:15 pm







Star Rating









Achievement



Ranked 65 of 109 Cleveland schools

Progress



Ranked 57 of 102 Cleveland schools

Population Diversity

Black, Non-Hispanic: 97.3% Hispanic: NC Multiracial: NC White, Non-Hispanic: NC

Asian: NC

Miscellaneous

2022-2023 BY THE NUMBERS

Third Grade Reading Proficiency: 46.6% (Students meeting requirements for 4th grade)

Attendance Rate: 85.9%

FRANKLIN D. ROOSEVELT

800 Linn Dr., Cleveland, OH 44108

Grades PreK-8 **Enrollment** 416 School Type District Operated By **CMSD** Sponsored By NA

Phone 216-838-2200 Hours 8:30 am - 3:30 pm



















2022-2023 BY THE NUMBERS

Achievement



Ranked 108 of 109 Cleveland schools

Progress



Ranked 102 of 102 Cleveland schools

Population Diversity

Black, Non-Hispanic: 95.9% Hispanic: NC

Multiracial: NC

White, Non-Hispanic: NC

Asian: NC

Miscellaneous

Third Grade Reading Proficiency: 38.3%

(Students meeting requirements for 4th grade)

Attendance Rate: 78.1%

GLENVILLE HIGH SCHOOL

650 East 113th St., Cleveland, OH 44108

Grades 9-12 **Enrollment** 414 **School Type** District **CMSD** Operated By Sponsored By NA

Phone 216-838-2000 Hours 8:35 am -3:05 pm



















Star Rating



2022-2023 BY THE NUMBERS

Achievement



Ranked 33 of 42 Cleveland schools

Progress



Ranked 14 of 38 Cleveland schools

Population Diversity

Black, Non-Hispanic: 96.9% Hispanic: NC Multiracial: NC

White, Non-Hispanic: NC

Asian: NC

Miscellaneous

Graduation Rate: 56.2% Attendance Rate: 70.2% College Going Rate: 30% (Graduates enrolled in college within two years of high school)

MARY M BETHUNE

11815 Moulton Ave., Cleveland, OH 44106

Grades K-8
Enrollment 297
School Type District
Operated By CMSD
Sponsored By NA

Phone 216-838-2250 **Hours** 7:35 am - 2:05 pm















Star Rating



2022-2023 BY THE NUMBERS

Achievement



Ranked 72 of 109 Cleveland schools

Progress



Ranked 97 of 102 Cleveland schools

Population Diversity

Black, Non-Hispanic: 92.9% Hispanic: NC

White, Non-Hispanic: 4%

Asian: NC

Multiracial: NC

Miscellaneous

Third Grade Reading Proficiency: 39.4%

(Students meeting requirements for 4th grade)

Attendance Rate: 84.5%

STEPHANIE TUBBS JONES

11901 Durant Ave., Cleveland, OH 44108

Grades PreK-8
Enrollment 253
School Type District
Operated By CMSD
Sponsored By NA

Phone 216-838-2350 **Hours** 7:15 am - 2:05 pm



















Star Rating



2022-2023 BY THE NUMBERS

Achievement



Ranked 100 of 109 Cleveland schools

Progress



Ranked 47 of 102 Cleveland schools

Population Diversity

Black, Non-Hispanic: 96.4% Hispanic: NC Multiracial: NC White, Non-Hispanic: NC Asian: NC

Miscellaneous

Third Grade Reading
Proficiency: 39.3%
(Students meeting requirements for 4th grade)

Attendance Rate: 82.7%

SPONSORS

STONEBROOK-WHITE MONTESSORI

1000 East 92nd St., Cleveland, OH 44108

Grades PreK-8 **Enrollment** 419 School Type District Operated By **CMSD** Sponsored By NA

216-838-2300 Phone Hours 9:30 am - 4:00 pm







Star Rating











2022-2023 BY THE NUMBERS

Achievement



Ranked 51 of 109 Cleveland schools

Progress



Ranked 16 of 102 Cleveland schools

Population Diversity

Black, Non-Hispanic: 94.7%

Hispanic: NC Multiracial: NC

White, Non-Hispanic: 2.4%

Asian: NC

Miscellaneous

Third Grade Reading Proficiency: 48.1%

(Students meeting requirements for 4th grade)

Attendance Rate: 86.9%

CUYAHOGA COMMUNITY COLLEGE (TRI-C®)

SALUTES **CLEVELAND** AND ITS MISSION TO ENSURE QUALITY SCHOOLS FOR ALL CHILDREN.

Get ready for your next step. Earn college credits in high school through Tri-C's College Credit Plus program.

tri-c.edu/ccp







THE SCHOOL OF ONE

650 East 113th St., Cleveland, OH 44108

Grades 8 - 12**Enrollment** 284 **School Type** District Operated By CMSD Sponsored By NA

216-838-8850 Phone Hours 8:00 am - 2:30 pm









2022-2023 BY THE NUMBERS

Achievement



Ranked 8 of 42 Cleveland schools

Progress



Ranked 23 of 38 Cleveland schools

Population Diversity

Black, Non-Hispanic: 57% Hispanic: 23.2% Multiracial: NC

White, Non-Hispanic: 16.5%

Asian: NC

Miscellaneous

Graduation Rate: 62.5% Attendance Rate: 85.9% College Going Rate: 17.8% (Graduates enrolled in college within two years

of high school)

DANIEL E MORGAN SCHOOL

8912 Morris Court, Cleveland, OH 44106

Grades K-8 **Enrollment** 274 School Type District Operated By CMSD Sponsored By NA

216-838-1400 Phone 7:35 am -2:10 pm Hours















2022-2023 BY THE NUMBERS

DANIEL E. MORGAN SCHOOL

Achievement



Ranked 73 of 109 Cleveland schools NC

Progress

Population Diversity

Black, Non-Hispanic: 97.8%

Hispanic: NC Multiracial: NC

White, Non-Hispanic: NC

Asian: NC

Miscellaneous

Third Grade Reading Proficiency: 36.4%

(Students meeting requirements for 4th grade)

Attendance Rate: 82.5%

MARY B MARTIN SCHOOL

8200 Brookline Ave., Cleveland, OH 44103

Grades PreK-8 **Enrollment** 230 School Type District **CMSD** Operated By Sponsored By NA

Phone 216-838-1600 Hours 7:25 am - 2:05 pm

















Star Rating



2022-2023 BY THE NUMBERS

Achievement



Ranked 91 of 109 Cleveland schools

Progress



Ranked 38 of 102 Cleveland schools

Population Diversity

Black, Non-Hispanic: 92.6% Hispanic: NC Multiracial: NC

White, Non-Hispanic: NC

Asian: NC

Miscellaneous

Third Grade Reading Proficiency: 10.1%

(Students meeting requirements for 4th grade)

Attendance Rate: 76.8%

THE SCHOOL OF ONE

3817 Martin Luther King Jr. Dr., Cleveland, OH 44105

Grades 8 - 12**Enrollment** 284 **School Type** District Operated By CMSD Sponsored By NA

Phone 216-838-8872 Hours 8:00 am - 2:30 pm















Star Rating



2022-2023 BY THE NUMBERS

Achievement



Ranked 8 of 42 Cleveland schools

Progress



Ranked 23 of 38 Cleveland schools

Population Diversity

Black, Non-Hispanic: 57% Hispanic: 23.2% Multiracial: NC

White, Non-Hispanic: 16.5%

Asian: NC

Miscellaneous

Graduation Rate: 62.5% Attendance Rate: 85.9% College Going Rate: 17.8% (Graduates enrolled in college within two years of high school)



WADE PARK

7600 Wade Park Ave., Cleveland, OH 44103

Grades PreK-8 **Enrollment** 512 **School Type** District Operated By **CMSD** Sponsored By NA

Phone 216-838-1750 Hours 8:35 am - 3:10 pm











2022-2023 BY THE NUMBERS









Achievement



Ranked 98 of 109 Cleveland schools

Progress



Ranked 66 of 102 Cleveland schools

Population Diversity

Black, Non-Hispanic: 97.5%

Hispanic: NC Multiracial: NC

White, Non-Hispanic: NC

Asian: NC

Miscellaneous

Third Grade Reading Proficiency: 38.1%

(Students meeting requirements for 4th grade)

Attendance Rate: 84.5%

WILLSON SCHOOL

1126 Ansel Rd., Cleveland, OH 44108

Grades K-8 **Enrollment** 350 **School Type** District Operated By CMSD Sponsored By NA

Phone 216-838-1850 Hours 7:35 am -2:05 pm

















Star Rating



2022-2023 BY THE NUMBERS

Achievement



Ranked 78 of 109 Cleveland schools

Progress



Ranked 78 of 102 Cleveland schools

Population Diversity

Black, Non-Hispanic: 91.1% Hispanic: 3.4%

Multiracial: NC

White, Non-Hispanic: 4%

Asian: NC

Miscellaneous

Third Grade Reading Proficiency: 42.9%

(Students meeting requirements for 4th grade)

Attendance Rate: 84.1%

ANTON GRDINA

2955 East 71st St., Cleveland, OH 44104

K-8 Grades Enrollment 341 School Type District Operated By **CMSD** Sponsored By NA

Phone 216-838-1150 Hours 7:35 am - 2:05 pm



















2022-2023 BY THE NUMBERS

Achievement



Ranked 101 of 109 Cleveland schools

Progress



Ranked 78 of 102 Cleveland schools

Population Diversity

Black, Non-Hispanic: 93.8% Hispanic: NC Multiracial: 4.7% White, Non-Hispanic: NC

Asian: NC

Miscellaneous

Third Grade Reading Proficiency: 40.6% (Students meeting requirements for 4th grade)

Attendance Rate: 80.8%

ADLAI STEVENSON SCHOOL

18300 Woda Ave., Cleveland, OH 44122

Grades PreK-8 Enrollment 445 School Type District Operated By **CMSD** Sponsored By NA

Phone 216-838-5300 9:30 am - 4:05 pm Hours



















2022-2023 BY THE NUMBERS

Achievement



Ranked 84 of 109 Cleveland schools

Progress



Ranked 88 of 102 Cleveland schools

Population Diversity

Black, Non-Hispanic: 96% Hispanic: NC Multiracial: NC White, Non-Hispanic: NC Asian: NC

Miscellaneous

Third Grade Reading Proficiency: 47.3% (Students meeting requirements for 4th grade) Attendance Rate: 87.1%



CITIZENS ACADEMY SOUTHEAST

15700 Lotus Dr., Cleveland, OH 44128

Grades K-8
Enrollment 690
School Type Charter

Operated By Breakthrough Public

Schools

Sponsored By CMSD

Phone 216-586-3887 **Hours** 8:00 am - 2:15 pm











Star Rating



2022-2023 BY THE NUMBERS

Achievement



Ranked 36 of 109 Cleveland schools

Progress



Ranked 17 of 102 Cleveland schools

Population Diversity

Black, Non-Hispanic: 97.2% Hispanic: NC Multiracial: NC White, Non-Hispanic: NC

Asian: NC

Miscellaneous

Third Grade Reading
Proficiency: 56.1%
(Students meeting requirements for 4th grade)
Attendance Rate: 88.3%

JOHN F KENNEDY HIGH SCHOOL

15111 Miles Ave., Cleveland, OH 44128

Grades 9-12
Enrollment 611
School Type District
Operated By CMSD
Sponsored By NA

Phone 216-838-5000 **Hours** 8:35 am - 3:35 pm















Star Rating



2022-2023 BY THE NUMBERS

Achievement



Ranked 38 of 42 Cleveland schools

Progress



Ranked 32 of 38m Cleveland schools

Population Diversity

Black, Non-Hispanic: 96.4% Hispanic: NC Multiracial: NC White, Non-Hispanic: NC

Asian: NC

Miscellaneous

of high school)

Graduation Rate: 55.8% Attendance Rate: 68.7% College Going Rate: 22% (Graduates enrolled in college within two years

ROBERT H JAMISON SCHOOL

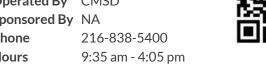
4092 East 146th St., Cleveland, OH 44128

Grades PreK-8 Enrollment 402 **School Type** District Operated By **CMSD** Sponsored By NA

Phone Hours









Star Rating



2022-2023 BY THE NUMBERS









Achievement



Ranked 95 of 109 Cleveland schools

Progress



Ranked 62 of 102 Cleveland schools

Population Diversity

Black, Non-Hispanic: 95.3% Hispanic: NC

Multiracial: NC

White, Non-Hispanic: 2.5%

Asian: NC

Miscellaneous

Third Grade Reading Proficiency: 32.9%

(Students meeting requirements for 4th grade)

Attendance Rate: 86%

WHITNEY M YOUNG

7900 Harvard Ave. Cleveland, OH 44128

PreK-8 **Grades Enrollment** 315 **School Type** District Operated By **CMSD** Sponsored By NA

Phone 216-838-5350 Hours 7:35 am - 2:05 pm























2022-2023 BY THE NUMBERS

Achievement



Ranked 105 of 109 Cleveland schools

Progress



Ranked 48 of 102 Cleveland schools

Population Diversity

Black, Non-Hispanic: 94.9% Hispanic: NC Multiracial: NC White, Non-Hispanic: NC

Asian: NC

Miscellaneous

Third Grade Reading Proficiency: 37.5% (Students meeting requirements for 4th grade) Attendance Rate: 83.7%

ANDREW J RICKOFF

3500 East 147th St., Cleveland, OH 44120

Grades PreK-8
Enrollment 448
School Type District
Operated By CMSD
Sponsored By NA

Phone 216-838-4150 **Hours** 7:35 am - 2:05 pm















Star Rating



2022-2023 BY THE NUMBERS

Achievement



Ranked 69 of 109 Cleveland schools

Progress



Ranked 70 of 102 Cleveland schools

Population Diversity

Black, Non-Hispanic: 94%

Hispanic: NC Multiracial: NC

White, Non-Hispanic: 2.9%

Asian: NC

Miscellaneous

Third Grade Reading Proficiency: 52.5%

(Students meeting requirements for 4th grade)

Attendance Rate: 83.2%

BROADWAY ACADEMY AT MT. PLEASANT

3845 E 131st St, Cleveland, OH 44120

Grades K-8
Enrollment 400
School Type Charter

Operated By ACCEL Schools

Sponsored By St. Aloysius Orphanage

Phone 216-271-7747 **Hours** 8:00 am - 4:00 pm





Star Rating



2022-2023 BY THE NUMBERS

Achievement



Ranked 21 of 109 Cleveland schools

Progress



Ranked 6 of 102 Cleveland schools

Population Diversity

Black, Non-Hispanic: 90.3% Hispanic: 4.5% Multiracial: 2.8% White, Non-Hispanic: NC

Asian: NC

Miscellaneous

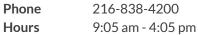
Third Grade Reading
Proficiency: 44.1%
(Students meeting requirements for 4th grade)

Attendance Rate: 81.8%

CHARLES DICKENS SCHOOL

13013 Corlett Ave., Cleveland, OH 44105

PreK-8 Grades **Enrollment** 274 **School Type** District Operated By CMSD Sponsored By NA

















2022-2023 BY THE NUMBERS

Achievement



Ranked 87 of 109 Cleveland schools

Progress



Ranked 41 of 102 Cleveland schools

Population Diversity

Black, Non-Hispanic: 95.3% Hispanic: NC Multiracial: NC White, Non-Hispanic: NC

Asian: NC

Miscellaneous

Third Grade Reading Proficiency: 42.2% (Students meeting requirements for 4th grade) Attendance Rate: 83.1%

INNOVATIVE CAREER ACADEMY

(Formerly George V Voinovich High School) 3845 East 131st St., Cleveland, OH 44120

Grades 9-12 **Enrollment** 21 School Type Charter Operated By ACCEL Schools

Sponsored By St. Aloysius Orphanage

216-259-9009 Phone 8:30 a.m. - 5:00 p.m. Hours





Star Rating



DROPOUT RECOVERY AND PREVENTION SCHOOL



Achievement

Ranked 41 of 42 Cleveland schools NC

Progress

Population Diversity

Black, Non-Hispanic: 76.2% Hispanic: NC Multiracial: NC

White, Non-Hispanic: NC

Asian: NC

Miscellaneous

2022-2023 BY THE NUMBERS

Graduation Rate: NC Attendance Rate: 63.4% College Going Rate: 0%

(Graduates enrolled in college within two years

of high school)

NATHAN HALE SCHOOL

3588 Martin Luther King Jr. Dr, Cleveland, OH 44105

Grades PreK-8 **Enrollment** 437 **School Type** District Operated By CMSD Sponsored By NA

Phone 216-838-4250 Hours 8:35 am - 3:05 pm





















2022-2023 BY THE NUMBERS

Achievement



Ranked 74 of 109 Cleveland schools

Progress



Ranked 38 of 102 Cleveland schools

Population Diversity

Black, Non-Hispanic: 96.8% Hispanic: NC Multiracial: NC White, Non-Hispanic: NC

Asian: NC

Miscellaneous

Third Grade Reading Proficiency: 49% (Students meeting requirements for 4th grade) Attendance Rate: 83.5%

WASHINGTON PARK COMMUNITY **SCHOOL**

4000 Washington Park Blvd, Newburgh Heights, OH 44105

Grades K-8 **Enrollment** 177 School Type Charter Operated By NA

Sponsored By St. Aloysius Orphanage

Phone 216-271-6055 Hours 7:30 am - 3:30 pm











Star Rating



2022-2023 BY THE NUMBERS

Achievement



Ranked 53 of 109 Cleveland schools

Progress



Ranked 94 of 102 Cleveland schools

Population Diversity

Black, Non-Hispanic: 89.9% Hispanic: 4.9% Multiracial: 3.5%

White, Non-Hispanic: NC

Asian: NC

Miscellaneous

Third Grade Reading Proficiency: 53.8% (Students meeting requirements for 4th grade)

Attendance Rate: 82.5%

NEAR WEST INTERGENERATIONAL **SCHOOL**

3805 Terrett Ave., Cleveland, OH 44113

Grades K-8 Enrollment 213 School Type Charter Operated By NA Sponsored By CMSD

Phone 216-961-4308 Hours











2022-2023 BY THE NUMBERS

Achievement



Ranked 3 of 109 Cleveland schools

Progress



Ranked 14 of 102 Cleveland schools

Population Diversity

Black, Non-Hispanic: 31.9%

Hispanic: 24.9% Multiracial: 7%

White, Non-Hispanic: 35.7%

Asian: NC

Miscellaneous

Third Grade Reading Proficiency: 71.6%

(Students meeting requirements for 4th grade)

Attendance Rate: 91.7%

ORCHARD SCHOOL

4200 Bailey Ave., Cleveland, OH 44113

Grades PreK-8 **Enrollment** 512 **School Type** District Operated By **CMSD** Sponsored By NA

Phone 216-838-7350 Hours 9:35 am - 4:05 pm

















Star Rating



2022-2023 BY THE NUMBERS

Achievement



Ranked 66 of 109 Cleveland schools

Progress



Ranked 59 of 102 Cleveland schools

Population Diversity

Black, Non-Hispanic: 56.1% Hispanic: 20.9% Multiracial: 4.1%

White, Non-Hispanic: 18.6%

Asian: NC

Miscellaneous

Third Grade Reading Proficiency: 41.2%

(Students meeting requirements for 4th grade)

Attendance Rate: 84.9%



PARENT SUPPORT













PARENTS AS TEACHERS | PARENT SUPPORT LEAD PROGRAM | TRIPLE P
CUYAHOGA PARENTS CONNECT | FATHERHOOD RESOURCES

Our dedicated professionals connect parents and caregivers with the knowledge, support, and resources required to educate, empower, and enrich their children, thus setting them up for lifelong success.



Parents as Teachers - An international, evidence-based home-visiting program offering virtual and in-person services designed to give your child the best start in life.



Parent Support Lead Program - Individualized services to families of children affected by lead, designed to mitigate the impact of lead exposure on child development and reduce exposure to lead in the home.



Positive Parenting Program (Triple P) - An international, evidence-based parenting program offering practical strategies and support for everyday parenting challenges.



Fatherhood Resources - An initiative designed to include fathers in parenting and child development services while providing individualized support and resources.



Cuyahoga Parents Connect - An online community of parents supporting one another in raising the next generation.

(216) 698-7500
INFO@BRIGHTBEGINNINGSKIDS.ORG
BRIGHTBEGINNINGSKIDS.ORG



PAUL L DUNBAR ELEMENTARY **SCHOOL**

2159 West 29th St., Cleveland, OH 44113

K-8 Grades **Enrollment** 394 School Type District Operated By **CMSD** Sponsored By NA

Phone 216-838-7400 Hours 9:35 am - 4:05 pm



















2022-2023 BY THE NUMBERS

Achievement



Ranked 19 of 109 Cleveland schools

Progress



Ranked 42 of 102 Cleveland schools

Population Diversity

Black, Non-Hispanic: 55.1%

Hispanic: 22.3% Multiracial: 3.6%

White, Non-Hispanic: 18.8%

Asian: NC

Miscellaneous

Third Grade Reading Proficiency: 56%

(Students meeting requirements for 4th grade)

Attendance Rate: 87.7%

BENJAMIN FRANKLIN

1905 Spring Rd., Cleveland, OH 44109

PreK-8 Grades Enrollment 464 **School Type** District Operated By **CMSD** Sponsored By NA

Phone 216-838-3150 Hours 8:35 am - 3:05 pm



















2022-2023 BY THE NUMBERS

Achievement



Ranked 58 of 109 Cleveland schools

Progress



Ranked 93 of 102 Cleveland schools

Population Diversity

Black, Non-Hispanic: 38.8% Hispanic: 19.4%

Multiracial: 5.4%

White, Non-Hispanic: 33.6%

Asian: NC.

Miscellaneous

Third Grade Reading Proficiency: 46.2%

(Students meeting requirements for 4th grade)

Attendance Rate: 81.4%

CHARLES A MOONEY SCHOOL

3213 Montclair Ave., Cleveland, OH 44109

Grades PreK-8
Enrollment 331
School Type District
Operated By CMSD
Sponsored By NA























2022-2023 BY THE NUMBERS

Achievement



Ranked 44 of 109 Cleveland schools **Progress**



Ranked 61 of 102 Cleveland schools **Population Diversity**

Black, Non-Hispanic: 30.8% Hispanic: 26.6%

Multiracial: 3.3%

White, Non-Hispanic: 38.7%

Asian: NC

Miscellaneous

Third Grade Reading Proficiency: 50%

(Students meeting requirements for 4th grade)

Attendance Rate: 86.6%

CLEVELAND PREPARATORY ACADEMY

4850 Pearl Rd., Cleveland, OH 44109

Grades K-8 Enrollment 143 School Type Charter

Operated By ACCEL Schools
Sponsored By Ohio Council of

Community Schools

Phone 216-741-2991 **Hours** 8:00 am - 3:30 pm





Star Rating



2022-2023 BY THE NUMBERS

Achievement



Ranked 59 of 109 Cleveland schools **Progress**



Ranked 64 of 102 Cleveland schools **Population Diversity**

Black, Non-Hispanic: 34.3% Hispanic: 26.6%

Multiracial: 9.8%

White, Non-Hispanic: 30.1%

Asian: NC

Miscellaneous

Third Grade Reading Proficiency: 61.8%

(Students meeting requirements for 4th grade)

Attendance Rate: 85.7%

CONSTELLATION SCHOOLS: OLD BROOKLYN COMMUNITY ELEMENTARY

4430 State Rd., Cleveland, OH 44109-4705

K-4 Grades **Enrollment** 260 **School Type** Charter

Operated By ACCEL Schools Sponsored By ESC of Lake Erie West

Phone 216-661-7888 Hours 8:00 am - 3:15 pm









Star Rating



2022-2023 BY THE NUMBERS

Achievement



Ranked 42 of 109 Cleveland schools

Progress



Ranked 100 of 102 Cleveland schools

Population Diversity

Black, Non-Hispanic: 9.3%

Hispanic: 32.4% Multiracial: 12.6%

White, Non-Hispanic: 45.7%

Asian: NC

Miscellaneous

Third Grade Reading Proficiency: 56.2%

(Students meeting requirements for 4th grade)

Attendance Rate: 86.8%

CONSTELLATION SCHOOLS: OLD BROOKLYN COMMUNITY MIDDLE

4430 State Rd., Cleveland, OH 44109-4705

Grades 5-8 **Enrollment** 243 School Type Charter

Operated By ACCEL Schools **Sponsored By** Buckeye Community

Hope Foundation

Phone 216-351-0280 Hours 8:00 am - 3:15 pm







Star Rating



2022-2023 BY THE NUMBERS





Achievement



Ranked 48 of 109 Cleveland schools

Progress



Ranked 77 of 102 Cleveland schools

Population Diversity

Black, Non-Hispanic: 7.8% Hispanic: 32.1% Multiracial: 11.1%

White, Non-Hispanic: 48.6%

Asian: NC

Miscellaneous

Third Grade Reading Proficiency: NC (Students meeting requirements for 4th grade)

Attendance Rate: 88.3%

FACING HISTORY HIGH SCHOOL @ CHARLES MOONEY

3213 Montclair Ave., Cleveland, OH 44109

Grades 9-12
Enrollment 153
School Type District
Operated By CMSD
Sponsored By NA

Phone 216-838-8600 **Hours** 8:30 am - 3:00 pm









2022-2023 BY THE NUMBERS







Achievement



Ranked 22 of 42 Cleveland schools

Progress



Ranked 31 of 38 Cleveland schools

Population Diversity

Black, Non-Hispanic: 30.1%

Hispanic: 34.6% Multiracial: NC

White, Non-Hispanic: 32.7%

Asian: NC

Miscellaneous

Graduation Rate: 59.3%
Attendance Rate: 63.3%
College Going Rate: 38.8%
(Graduates enrolled in college within two years

of high school)

OLD BROOK HIGH SCHOOL

4877 Pearl Rd., Cleveland, OH 44109

Grades 9-12 Enrollment 338 School Type Charter

Operated By Oakmont Education

Group

Sponsored By Educational Resource

Consultants of Ohio

Phone 440-319-3370 **Hours** 7:30 am - 12:00 pm

(Session I)

11:30 am - 4:00 pm

DROPOUT RECOVERY AND PREVENTION SCHOOL

(Session II)



Star Rating



2022-2023 BY THE NUMBERS

Achievement



Ranked 17 of 42 Cleveland schools

Progress



Ranked 32 of 38 Cleveland schools

Population Diversity

Black, Non-Hispanic: 15.7% Hispanic: 28.7% Multiracial: 6.2%

White, Non-Hispanic: 48.8%

Asian: NC

Miscellaneous

Graduation Rate: 41.4%
Attendance Rate: 45%
College Going Rate: 8.1%
(Graduates enrolled in college within two years of high school)

RHODES COLLEGE AND CAREER **ACADEMY**

5100 Biddulph Rd., Cleveland, OH 44144

9-12 Grades Enrollment 546 **School Type** District **CMSD** Operated By Sponsored By NA

Phone 216-838-3050 Hours 8:00 am - 3:00 pm





















2022-2023 BY THE NUMBERS

Achievement



Ranked 13 of 42 Cleveland schools

Progress



Ranked 13 of 38 Cleveland schools

Population Diversity

Black, Non-Hispanic: 46% Hispanic: 25.6%

Multiracial: 4.8%

White, Non-Hispanic: 23.3%

Asian: NC

Miscellaneous

Graduation Rate: 88% Attendance Rate: 73.8% College Going Rate: NC

(Graduates enrolled in college within two years

of high school)

RHODES SCHOOL OF ENVIRONMENTAL STUDIES

5100 Biddulph Rd., Cleveland, OH 44144

Grades 9-12 **Enrollment** 352 School Type District Operated By CMSD Sponsored By NA

216-838-3100 Phone Hours 8:00 am - 3:00 pm





















2022-2023 BY THE NUMBERS

Achievement



Ranked 20 of 42 Cleveland schools

Progress



Ranked 27 of 38 Cleveland schools

Population Diversity

Black, Non-Hispanic: 38.9% Hispanic: 29.8% Multiracial: 6%

White, Non-Hispanic: 24.4%

Asian: NC

Miscellaneous

Graduation Rate: 58% Attendance Rate: 70.9% College Going Rate: NC

(Graduates enrolled in college within two years of high school)

THE SCHOOL OF ONE

5100 Biddulph Rd., Cleveland, OH 44144

Grades 8 - 12**Enrollment** 284 **School Type** District Operated By CMSD Sponsored By NA

Phone 216-838-8850 Hours 8:00 am - 2:30 pm

















2022-2023 BY THE NUMBERS

Achievement



Ranked 8 of 42 Cleveland schools

Progress



Ranked 23 of 38 Cleveland schools

Population Diversity

Black, Non-Hispanic: 57% Hispanic: 23.2%

Multiracial: NC

White, Non-Hispanic: 16.5%

Asian: NC

Miscellaneous

Graduation Rate: 62.5% Attendance Rate: 85.9% College Going Rate: 17.8% (Graduates enrolled in college within two years

of high school)

WILLIAM C BRYANT ELEMENTARY **SCHOOL**

3121 Oak Park Ave., Cleveland, OH 44109

Grades PreK-8 **Enrollment** 391 School Type District Operated By CMSD Sponsored By NA

Phone 216-838-3350 9:35 am - 4:05 pm Hours

















Star Rating



2022-2023 BY THE NUMBERS

Achievement



Ranked 23 of 109 Cleveland schools

Progress



Ranked 30 of 102 Cleveland schools

Population Diversity

Black, Non-Hispanic: 26.1% Hispanic: 19.7% Multiracial: 5.1%

White, Non-Hispanic: 48.6%

Miscellaneous

Third Grade Reading Proficiency: 68%

(Students meeting requirements for 4th grade) Attendance Rate: 88.1%

Asian: NC

SPONSORS

WILLIAM RAINEY HARPER

5515 Ira Ave., Cleveland, OH 44144

Grades K-7
Enrollment 366
School Type District
Operated By CMSD
Sponsored By NA

Phone 216-838-3400 **Hours** 7:35am - 2:05pm





















2022-2023 BY THE NUMBERS

Achievement



Ranked 17 of 109 Cleveland schools

Progress



Ranked 55 of 102 Cleveland schools

Population Diversity

Black, Non-Hispanic: 26.8%

Hispanic: 28.1% Multiracial: 4.9%

White, Non-Hispanic: 38.3%

Asian: NC

Miscellaneous

Third Grade Reading Proficiency: 78.7%

(Students meeting requirements for 4th grade)

Attendance Rate: 91.8%

No matter where you are in your postsecondary education journey, College Now has you covered.







High school students | College students | Adult learners

collegenowgc.org



UNITED WAY 211 IS HERE TO HELP



United Way 211 is a free, confidential service connecting all who need help to community resources.

Dial 2-1-1 or visit 211oh.org



VILLAGE PREPARATORY **SCHOOL CLIFFS**

1417 East 36th St., Cleveland, OH 44114

Grades K-8 **Enrollment** 631 **School Type** Charter

Operated By Breakthrough Public

Schools

Sponsored By CMSD

216-456-2080 Phone Hours 8:00 am - 2:15 pm





Star Rating















2022-2023 BY THE NUMBERS

Achievement



Ranked 18 of 109 Cleveland schools

Progress



Ranked 3 of 102 Cleveland schools

Population Diversity

Black, Non-Hispanic: 91.4% Hispanic: 2.1%

Multiracial: 1.6%

White, Non-Hispanic: NC

Asian: 3.3%

Miscellaneous

Third Grade Reading Proficiency: 54.6%

(Students meeting requirements for 4th grade)

Attendance Rate: 87.8%

EAST PREPARATORY ACADEMY

4129 Superior Ave., Cleveland, OH 44103

Grades K-8 **Enrollment** 187 School Type Charter

Operated By Forrester Education Sponsored By St. Aloysius Orphanage

Phone 216-539-0595 Hours 9:00 am - 4:00 pm





Star Rating



2022-2023 BY THE NUMBERS

Achievement



Ranked 60 of 109 Cleveland schools

Progress



Ranked 51 of 102 Cleveland schools

Population Diversity

Black, Non-Hispanic: 92% Hispanic: NC Multiracial: NC White, Non-Hispanic: NC

Miscellaneous

Third Grade Reading Proficiency: 61.1% (Students meeting requirements for 4th grade) Attendance Rate: 86.6%

Asian: NC

HORIZON SCIENCE ACADEMY **CLEVELAND**

6000 South Marginal Rd., Cleveland, OH 44103

9-12 **Grades Enrollment** 280 **School Type** Charter

Operated By Concept Schools Sponsored By ESC of Lake Erie West Phone 216-432-3660

8:25 am - 2:30 pm Hours

















2022-2023 BY THE NUMBERS

Achievement



Ranked 12 of 42 Cleveland schools

Progress



Ranked 5 of 38 Cleveland schools

Population Diversity

Black, Non-Hispanic: 88.9%

Hispanic: 4.3% Multiracial: NC

White, Non-Hispanic: NC

Asian: NC

Miscellaneous

Graduation Rate: 90.5% Attendance Rate: 87.2% College Going Rate: 46.4% (Graduates enrolled in college within two years

of high school)

HORIZON SCIENCE ACADEMY-**CLEVELAND MIDDLE SCHOOL**

6100 South Marginal Rd., Cleveland, OH 44103

Grades K-8 **Enrollment** 215 School Type Charter

Operated By Concept Schools Sponsored By ESC of Lake Erie West

Phone 216-432-9940 Hours 8:00 am - 2:45 pm





Star Rating



2022-2023 BY THE NUMBERS





Achievement



Ranked 26 of 109 Cleveland schools

Progress



Ranked 23 of 102 Cleveland schools

Population Diversity

Black, Non-Hispanic: 93% Hispanic: NC Multiracial: NC White, Non-Hispanic: NC

Asian: NC

Miscellaneous

Third Grade Reading Proficiency: 69.4% (Students meeting requirements for 4th grade) Attendance Rate: 91.9%

BUHRER

1600 Buhrer Ave., Cleveland, OH 44109

Grades K-8
Enrollment 412
School Type District
Operated By CMSD
Sponsored By NA

Phone 216-838-8350 **Hours** 9:35 am - 4:05 pm















Star Rating



2022-2023 BY THE NUMBERS

Achievement



Ranked 9 of 109 Cleveland schools

Progress



Ranked 28 of 102 Cleveland schools

Population Diversity

Black, Non-Hispanic: 2.9% Hispanic: 88.3% Multiracial: NC White, Non-Hispanic: 8.5%

Asian: NC

Miscellaneous

Third Grade Reading Proficiency: 64.6% (Students meeting requirements for 4th grade)

Attendance Rate: 91.8%

CLARK SCHOOL

2121 West 67th St., Cleveland, OH 44102

Grades PreK-8
Enrollment 643
School Type District
Operated By CMSD
Sponsored By NA

Phone 216-838-7300 **Hours** 9:30 am - 4:00 pm



















Star Rating



2022-2023 BY THE NUMBERS

Achievement



Ranked 10 of 109 Cleveland schools

Progress



Ranked 8 of 102 Cleveland schools

Population Diversity

Black, Non-Hispanic: 25.2% Hispanic: 55.5%

Multiracial: 4.5%

White, Non-Hispanic: 14.5%

Asian: NC

Miscellaneous

Third Grade Reading Proficiency: 51.1%

(Students meeting requirements for 4th grade)

Attendance Rate: 91.1%

CONSTELLATION SCHOOLS: STOCKYARD COMMUNITY ELEMENTARY

3200 West 65th St., Cleveland, OH 44102

Grades K-6 **Enrollment** 142 School Type Charter

Operated By ACCEL Schools Sponsored By ESC of Lake Erie West

Phone 216-651-5143 Hours 8:00 am - 3:15 pm















2022-2023 BY THE NUMBERS

Achievement

Progress

Hispanic: 58.5%

White, Non-Hispanic: 26.1%

Asian: NC

Population Diversity

Black, Non-Hispanic: NC

Multiracial: NC

Average

Ranked 64 of 109 Cleveland schools NC

Miscellaneous

Third Grade Reading Proficiency: 50.3%

(Students meeting requirements for 4th grade)

Attendance Rate: 85.9%

CONSTELLATION SCHOOLS: STOCKYARD COMMUNITY MIDDLE

3200 West 65th St., Cleveland, OH 44102

7-8 **Grades Enrollment** 48 School Type Charter

Operated By ACCEL Schools

Sponsored By Buckeye Community Hope Foundation

216-961-5052

Phone Hours 8:00 am - 3:15 pm











2022-2023 BY THE NUMBERS

Achievement

Below

Average

Cleveland schools



Population Diversity

Black, Non-Hispanic: NC

Multiracial: NC

White, Non-Hispanic: 33.3%

Asian: NC



Hispanic: 54.2%



Third Grade Reading Proficiency: NC

Attendance Rate: 84.3%

(Students meeting requirements for 4th grade)

Ranked 92 of 109 NC



CONSTELLATION SCHOOLS: WESTSIDE COMMUNITY SCHOOL OF THE ARTS

3727 Bosworth Rd., Cleveland, OH 44111

Grades K-8 Enrollment 189 School Type Charter

Operated By ACCEL Schools **Sponsored By** Buckeye Community

> Hope Foundation 216-688-1900

Phone 8:00 am - 3:15 pm Hours





Star Rating



2022-2023 BY THE NUMBERS







Achievement



Ranked 67 of 109 Cleveland schools

Progress



Ranked 71 of 102 Cleveland schools

Population Diversity

Black, Non-Hispanic: 30.2% Hispanic: 37.6%

Multiracial:6.3%

White, Non-Hispanic: 24.3%

Asian: NC

Miscellaneous

Third Grade Reading Proficiency: 38.3%

(Students meeting requirements for 4th grade)

Attendance Rate: 85.6%

DENISON

3799 West 33rd St., Cleveland, OH 44109

Grades PreK-8 Enrollment 306 School Type District Operated By CMSD Sponsored By NA

Phone 216-838-3250 8:35 am - 3:05 pm Hours

















Star Rating



2022-2023 BY THE NUMBERS

Achievement



Ranked 45 of 109 Cleveland schools

Progress



Ranked 36 of 102 Cleveland schools

Population Diversity

Black, Non-Hispanic: 42.5% Hispanic: 20.6% Multiracial: 8.5%

White, Non-Hispanic: 27.1%

Asian: NC.

Miscellaneous

Third Grade Reading Proficiency: 54.7% (Students meeting requirements for 4th grade) Attendance Rate: 86.3%

FREDERICK DOUGLASS HIGH SCHOOL

3167 Fulton Rd., Cleveland, OH 44109

Grades 9-12 Enrollment 325 School Type Charter

Operated By Oakmont Education

Group

Sponsored By Educational Resource

Consultants of Ohio

Phone 216-273-3033 **Hours** 7:30 am - 4:00 pm







DROPOUT RECOVERY AND PREVENTION SCHOOL







2022-2023 BY THE NUMBERS

Achievement



Ranked 23 of 42 Cleveland schools

Progress



Ranked 29 of 38 Cleveland schools

Population Diversity

Black, Non-Hispanic: 45.5%

Hispanic: 34.8% Multiracial: 8.6%

White, Non-Hispanic: 10.5%

Asian: NC

Miscellaneous

Graduation Rate: 25.3% Attendance Rate: 45.5% College Going Rate: 4.4% (Graduates enrolled in college within two years

of high school)

HORIZON SCIENCE ACADEMY-DENISON MIDDLE SCHOOL

1700 Denison Ave., Cleveland, OH 44109

Grades K-8
Enrollment 252
School Type Charter

Operated By Concept Schools Sponsored By ESC of Lake Erie West

Phone 216-739-9911 **Hours** 7:40 am - 2:45 pm













Star Rating



2022-2023 BY THE NUMBERS

Achievement



Ranked 31 of 109 Cleveland schools

Progress



Ranked 25 of 102 Cleveland schools

Population Diversity

Black, Non-Hispanic: 53.2% Hispanic: 28.6% Multiracial: 9.9%

White, Non-Hispanic: 7.9%

Asian: NC

Miscellaneous

Third Grade Reading
Proficiency: 51%
(Students meeting requirements for 4th grade)
Attendance Rate: 88.6%

LINCOLN PARK ACADEMY

3185 West 41st St., Cleveland, OH 44109

K-5 Grades Enrollment 289 School Type Charter

Operated By ACCEL Schools Sponsored By Buckeye Community

Hope Foundation

Phone 216-263-7008 Hours 8:00 am - 3:30 pm





Star Rating



2022-2023 BY THE NUMBERS

Achievement



Ranked 43 of 109 Cleveland schools

Progress



Ranked 58 of 102 Cleveland schools

Population Diversity

Black, Non-Hispanic: 34.3% Hispanic: 33.2% Multiracial: 11.1%

White, Non-Hispanic: 21.5%

Asian: NC

Miscellaneous

Third Grade Reading Proficiency: 51.3%

(Students meeting requirements for 4th grade)

Attendance Rate: 82%

LINCOLN WEST SCHOOL OF **GLOBAL STUDIES**

3202 West 30th St., Cleveland, OH 44109

9-12 Grades **Enrollment** 368 School Type District Operated By CMSD Sponsored By NA

Phone 216-838-7050 8:35 am - 3:35 pm Hours







Star Rating



2022-2023 BY THE NUMBERS









Achievement



Ranked 31 of 42 Cleveland schools

Progress



Ranked 21 of 38 Cleveland schools

Population Diversity

Black, Non-Hispanic: 38.3%

Hispanic: 44.3% Multiracial: NC

White, Non-Hispanic: 12.8%

Asian: 2.7%

Miscellaneous

Graduation Rate: 76.4% Attendance Rate: 81.6% College Going Rate: NC (Graduates enrolled in college within two years

of high school)

LINCOLN WEST SCHOOL OF SCIENCE & HEALTH

3202 West 30th St., Cleveland, OH 44109

9-12 Grades **Enrollment** 252 **School Type** District Operated By **CMSD** Sponsored By NA

Phone 216-838-7100 8:35 am - 3:35 pm Hours







Star Rating















2022-2023 BY THE NUMBERS

Achievement



Ranked 27 of 42 Cleveland schools

Progress



Ranked 17 of 38 Cleveland schools

Population Diversity

Black, Non-Hispanic: 49.2% Hispanic: 35.7%

White, Non-Hispanic: 10.7%

Asian: NC

Multiracial: NC

Miscellaneous

Graduation Rate: 84.8% Attendance Rate: 78% College Going Rate: NC

(Graduates enrolled in college within two years

of high school)

MAX S HAYES HIGH SCHOOL

2211 West 65th St., Cleveland, OH 44102

Grades 9-12 **Enrollment** 615 **School Type** District **CMSD** Operated By Sponsored By NA

Phone 216-838-9400 Hours 8:35 am - 3:05 pm

















Star Rating



2022-2023 BY THE NUMBERS

Achievement



Ranked 25 of 42 Cleveland schools

Progress



Ranked 36 of 38 Cleveland schools

Population Diversity

Black, Non-Hispanic: 32.8% Hispanic: 39%

Multiracial: 2.9%

White, Non-Hispanic: 24.2%

Asian: NC

Miscellaneous

Graduation Rate: 67.9% Attendance Rate: 70.8% College Going Rate: 28.1% (Graduates enrolled in college within two years of high school)

MENLO PARK ACADEMY

2149 West 53rd St., Cleveland, OH 44102

K-8 **Grades** Enrollment 502 School Type Charter Operated By NA

Sponsored By ESC of Lake Erie

West

440-925-6365 Phone 8:00 am - 3:00 pm Hours





Star Rating











2022-2023 BY THE NUMBERS

Achievement



Ranked 1 of 109 Cleveland schools

Progress



Ranked 4 of 102 Cleveland schools

Population Diversity

Black, Non-Hispanic: 11.4% Hispanic: 5.6%

Multiracial: 9.8%

White, Non-Hispanic: 57.2%

Asian: 15.9%

Miscellaneous

Third Grade Reading Proficiency: 92.5%

(Students meeting requirements for 4th grade)

Attendance Rate: 92.8%

NATIVIDAD PAGAN INTERNATIONAL **NEWCOMERS ACADEMY**

3145 West 46th St., Cleveland, OH 44102

Grades PreK-8 **Enrollment** 612 School Type District Operated By CMSD Sponsored By NA

216-838-7150 Phone Hours 8:05 am - 3:05 pm







Star Rating

















2022-2023 BY THE NUMBERS

Achievement



Ranked 109 of 109 Cleveland schools

Progress



Ranked 59 of 102 Cleveland schools

Population Diversity

Black, Non-Hispanic: 22.4% Hispanic: 49.8%

Multiracial: NC

White, Non-Hispanic: 20.4%

Asian: 7.4%

Miscellaneous

Third Grade Reading Proficiency: 1.9%

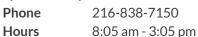
(Students meeting requirements for 4th grade)

Attendance Rate: 86.3%

NATIVIDAD PAGAN INTERNATIONAL **NEWCOMERS ACADEMY**

3145 West 46th St., Cleveland, OH 44102

9-12 Grades Enrollment 707 **School Type** District Operated By CMSD Sponsored By NA







Star Rating















2022-2023 BY THE NUMBERS

Achievement



Ranked 37 of 42 Cleveland schools

Progress



Ranked 20 of 38 Cleveland schools

Population Diversity

Black, Non-Hispanic: 19.7%

Hispanic: 38.3% Multiracial: NC

White, Non-Hispanic: 29.8%

Asian: 12%

Miscellaneous

Graduation Rate: 51.1% Attendance Rate: 85.9% College Going Rate: 42.9% (Graduates enrolled in college within two years

of high school)

THE SCHOOL OF ONE

City Life Center,

3340 Trowbridge Ave, Cleveland, OH 44109

Grades 8-12 **Enrollment** 284 **School Type** District Operated By **CMSD** Sponsored By NA

216-838-8850 Phone Hours 8:00 am - 2:30 pm







Star Rating











Achievement



Ranked 8 of 42 Cleveland schools

Progress



Ranked 23 of 38 Cleveland schools

Population Diversity

Black, Non-Hispanic: 57% Hispanic: 23.2%

Multiracial: NC

White, Non-Hispanic: 16.5%

Asian: NC

Miscellaneous

Graduation Rate: 62.5% Attendance Rate: 85.9% College Going Rate: 17.8% (Graduates enrolled in college within two years of high school)

WALTON SCHOOL

3409 Walton Ave., Cleveland, OH 44113

Grades K-8 **Enrollment** 245 School Type District Operated By CMSD Sponsored By NA

216-838-7500 Phone 8:30 am -3:05 pm Hours



















2022-2023 BY THE NUMBERS

Achievement



Ranked 93 of 109 Cleveland schools

Progress



Ranked 67 of 102 Cleveland schools

Population Diversity

Black, Non-Hispanic: 26.1% Hispanic: 51.8% Multiracial: NC

White, Non-Hispanic: 19.6%

Asian: NC

Miscellaneous

Third Grade Reading Proficiency: 39.9% (Students meeting requirements for 4th grade)

Attendance Rate: 84.7%

LUIS MUÑOZ MARÍN SCHOOL


1701 Castle Ave., Cleveland, OH 44113

PreK-8 Grades **Enrollment** 454 District **School Type** Operated By CMSD Sponsored By NA

Phone 216-838-3300 7:40 am - 2:10 pm Hours







Star Rating



2022-2023 BY THE NUMBERS

Achievement



Ranked 102 of 109 Cleveland schools

Progress



Ranked 72 of 102 Cleveland schools

Population Diversity

Black, Non-Hispanic: 9.9% Hispanic: 73.3% Multiracial: NC

White, Non-Hispanic: 14.3%

Asian: NC

Miscellaneous

Third Grade Reading Proficiency: 38% (Students meeting requirements for 4th grade) Attendance Rate: 80.2%

NORTHEAST OHIO COLLEGE PREPARATORY SCHOOL LOWER

2357 Tremont Ave., Cleveland, OH 44113

Grades K-8 **Enrollment** 526 **School Type**

Charter

Operated By ACCEL Schools Sponsored By Ohio Council of

Community Schools

Phone 216-453-4552 Hours 8:00 am - 3:30 pm







Star Rating



2022-2023 BY THE NUMBERS

Achievement

Population Diversity

Black, Non-Hispanic: 77.6%

Hispanic: 13.1% Multiracial: 5.1%

White, Non-Hispanic: 4.2%

Asian: NC

Miscellaneous

Third Grade Reading Proficiency: 100%

(Students meeting requirements for 4th grade)

Attendance Rate: 74.1%

NORTHEAST OHIO COLLEGE PREPARATORY SCHOOL

2357 Tremont Ave., Cleveland, OH 44113

Grades 9-12 469 **Enrollment School Type** Charter

NC

Operated By ACCEL Schools Sponsored By Ohio Council of

216-965-0580 Phone Hours 8:00 am - 3:30 pm



Progress

NC



Star Rating



2022-2023 BY THE NUMBERS

Achievement



Ranked 11 of 42 Cleveland schools

Progress



Ranked 12 of 38 Cleveland schools

Population Diversity

Black, Non-Hispanic: 77% Hispanic: 13.6% Multiracial: 4.5% White, Non-Hispanic: 4.7%

Asian: NC

Miscellaneous

Third Grade Reading Proficiency: 53.8%

(Students meeting requirements for 4th grade)

Graduation Rate: 71.9% Attendance Rate: 79.7% College Going Rate: 37.5% (Graduates enrolled in college within two years of high school)

SCRANTON SCHOOL

1991 Barber Ave., Cleveland, OH 44113

PreK-8 Grades **Enrollment** 461 **School Type** District Operated By CMSD Sponsored By NA

Phone 216-838-7450 Hours 7:35 am - 2:05 pm

















Star Rating



2022-2023 BY THE NUMBERS

Achievement



Ranked 30 of 109 Cleveland schools

Progress



Ranked 22 of 102 Cleveland schools

Population Diversity

Black, Non-Hispanic: 17.8% Hispanic: 68.1%

Multiracial: NC

White, Non-Hispanic: 13.2%

Asian: NC

Miscellaneous

Third Grade Reading Proficiency: 52.1%

(Students meeting requirements for 4th grade)

Attendance Rate: 86.8%

TREMONT MONTESSORI SCHOOL

2409 West 10th St., Cleveland, OH 44113

Grades PreK-8 **Enrollment** 382 School Type District Operated By CMSD Sponsored By NA

216-838-9850 Phone 9:35 am - 4:05 pm Hours













2022-2023 BY THE NUMBERS

Achievement



Ranked 52 of 109 Cleveland schools

Progress



Ranked 43 of 102 Cleveland schools

Population Diversity

Black, Non-Hispanic: 64.9% Hispanic: 12.3%

Multiracial: 5%

White, Non-Hispanic: 17%

Asian: NC

Miscellaneous

Third Grade Reading Proficiency: 53.4%

(Students meeting requirements for 4th grade)

Attendance Rate: 87.9%

VILLAGE PREPARATORY SCHOOL **WOODLAND HILLS**

9201 Crane Ave., Cleveland, OH 44105

Grades K-8 Enrollment 608 **School Type** Charter

Breakthrough Public Operated By

Schools

Sponsored By Buckeye Community

Hope Foundation

Phone 216-298-1164 Hours 8:00 am - 2:15 pm

























2022-2023 BY THE NUMBERS

Achievement



Ranked 63 of 109 Cleveland schools

Progress



Ranked 64 of 102 Cleveland schools

Population Diversity

Black, Non-Hispanic: 96.9%

Hispanic: NC Multiracial: 2%

White, Non-Hispanic: NC

Asian: NC

Miscellaneous

Third Grade Reading Proficiency: 33.9%

(Students meeting requirements for 4th grade)

Attendance Rate: 86.6%

HARVARD AVENUE PERFORMANCE **ACADEMY**

12000 Harvard Ave., Cleveland, OH 44105

K-8 Grades **Enrollment** 274 School Type Charter Operated By NA


Sponsored By Charter School

Specialist & St Alyosisus

Phone 216 - 283 - 5100 7:50 am - 3:30 pm Hours







Star Rating



2022-2023 BY THE NUMBERS





Achievement



Ranked 45 of 109 Cleveland schools

Progress



Ranked 17 of 102 Cleveland schools

Population Diversity

Black, Non-Hispanic: 94.9% Hispanic: NC Multiracial: NC

White, Non-Hispanic: NC

Asian: NC

Miscellaneous

Third Grade Reading Proficiency: 76.7%

(Students meeting requirements for 4th grade)

Attendance Rate: 84.3%

JOHN ADAMS COLLEGE & CAREER ACADEMY

3817 Martin Luther King Junior Dr, Cleveland, OH 44105

9-12 **Grades Enrollment** 512 **School Type** District Operated By CMSD Sponsored By NA

Phone 216-838-4050 Hours 8:00 am - 3:00 pm





Star Rating













2022-2023 BY THE NUMBERS

Achievement



Ranked 35 of 42 Cleveland schools

Progress



Ranked 16 of 38 Cleveland schools

Population Diversity

Black, Non-Hispanic: 94.7%

Hispanic: 2.1% Multiracial: NC

White, Non-Hispanic: 2.1%

Asian: NC

Miscellaneous

Graduation Rate: 58.7% Attendance Rate: 67.2% College Going Rate: NC

(Graduates enrolled in college within two years

of high school)

MILES SCHOOL

11918 Miles Ave., Cleveland, OH 44105

K-8 **Grades Enrollment** 243 School Type District Operated By CMSD Sponsored By NA

216-838-5250 Phone 9:35 am - 4:05 pm Hours



















Star Rating



2022-2023 BY THE NUMBERS

Achievement



Ranked 96 of 109 Cleveland schools

Progress



Ranked 78 of 102 Cleveland schools

Population Diversity

Black, Non-Hispanic: 92.2% Hispanic: NC Multiracial: NC White, Non-Hispanic: NC

Asian: NC

Miscellaneous

Third Grade Reading Proficiency: 42% (Students meeting requirements for 4th grade) Attendance Rate: 88%

MILES PARK SCHOOL

4090 East 93rd St., Cleveland, OH 44105

Grades PreK-8 **Enrollment** 379 **School Type** District Operated By **CMSD** Sponsored By NA

216-838-4450 Phone 8:35 am - 3:05 pm Hours



















2022-2023 BY THE NUMBERS

Achievement



Ranked 79 of 109 Cleveland schools

Progress



Ranked 25 of 102 Cleveland schools

Population Diversity

Black, Non-Hispanic: 94.5% Hispanic: NC Multiracial: NC White, Non-Hispanic: NC

Asian: NC

Miscellaneous

Third Grade Reading Proficiency: 51.3% (Students meeting requirements for 4th grade)

Attendance Rate: 83.3%

THE SCHOOL OF ONE

3817 Martin Luther King Junior Dr, Cleveland, OH 44105

Grades 8 - 12**Enrollment** 284 School Type District Operated By CMSD Sponsored By NA

Phone 216-838-8850 8:00 am - 2:30 pm Hours















Star Rating



2022-2023 BY THE NUMBERS

Achievement



Ranked 8 of 42 Cleveland schools

Progress



Ranked 23 of 38 Cleveland schools

Population Diversity

Black, Non-Hispanic: 57% Hispanic: 23.2% Multiracial: NC

White, Non-Hispanic: 16.5%

Asian: NC.

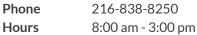
Miscellaneous

Graduation Rate: 62.5% Attendance Rate: 85.9% College Going Rate: 17.8% (Graduates enrolled in college within two years of high school)

CLEVELAND EARLY COLLEGE HIGH

2075 Stokes Blvd., Cleveland, OH 44106

Grades 9-12
Enrollment 283
School Type District
Operated By CMSD
Sponsored By NA

















Star Rating



2022-2023 BY THE NUMBERS

Achievement



Ranked 2 of 42 Cleveland schools

Progress



Ranked 1 of 38 Cleveland schools

Population Diversity

Black, Non-Hispanic: 87.6% Hispanic: 4.9% Multiracial: NC

White, Non-Hispanic: NC

Asian: NC

Miscellaneous

Graduation Rate: 98.7%
Attendance Rate: 92.7%
College Going Rate: 81.7%
(Graduates enrolled in college within two years

of high school)

CLEVELAND SCHOOL OF ARCHITECTURE & DESIGN

2075 Stokes Blvd., Cleveland, OH 44106

Grades 9-12
Enrollment 267
School Type District
Operated By CMSD
Sponsored By NA

Phone 216-838-8200 **Hours** 8:00 am - 3:00 pm











2022-2023 BY THE NUMBERS

Achievement



Ranked 3 of 42 Cleveland schools

Progress



Ranked 3 of 38 Cleveland schools

Population Diversity

Black, Non-Hispanic: 91% Hispanic: 6% Multiracial: NC White, Non-Hispanic: NC Asian: NC

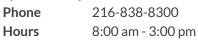
Miscellaneous

Graduation Rate: 98.6%
Attendance Rate: 91.1%
College Going Rate: 76.3%
(Graduates enrolled in college within two years of high school)

CLEVELAND SCHOOL OF SCIENCE & MEDICINE

2075 Stokes Blvd., Cleveland, OH 44106

Grades 9-12 **Enrollment** 397 **School Type** District Operated By **CMSD** Sponsored By NA





















Star Rating



2022-2023 BY THE NUMBERS

Achievement



Ranked 1 of 42 Cleveland schools

Progress



Ranked 2 of 38 Cleveland schools

Population Diversity

Black, Non-Hispanic: 76.6%

Hispanic: 7.6% Multiracial: 2.5%

White, Non-Hispanic: 9.8%

Asian: NC

Miscellaneous

Graduation Rate: 98.9% Attendance Rate: 93.5% College Going Rate: 83.7% (Graduates enrolled in college within two years

of high school)

CLEVELAND SCHOOL OF THE ARTS HIGH SCHOOL

2064 Stearns Rd., Cleveland, OH 44106

9-12 Grades **Enrollment** 385 School Type District Operated By CMSD Sponsored By NA

Phone 216-838-9000 8:35 am - 3:05 pm Hours







Star Rating







2022-2023 BY THE NUMBERS

Achievement



Ranked 4 of 42 Cleveland schools

Progress



Ranked 4 of 38 Cleveland schools

Population Diversity

Black, Non-Hispanic: 73% Hispanic: 8.1% Multiracial: 6.2%

White, Non-Hispanic: 12.2%

Asian: NC

Miscellaneous

Graduation Rate: 98% Attendance Rate: 87.4% College Going Rate: 67.4% (Graduates enrolled in college within two years of high school)

CLEVELAND METRO REMOTE SCHOOL

1740 East 32nd St., Cleveland, OH 44114

K-8 Grades **Enrollment** 428 School Type District Operated By CMSD Sponsored By NA

Phone 216-838-7250

Hours NA





Star Rating



2022-2023 BY THE NUMBERS

Achievement



Ranked 99 of 109 Cleveland schools

Progress



Ranked 95 of 102 Cleveland schools

Population Diversity

Black, Non-Hispanic: 72.2% Hispanic: 13.1%

Multiracial: 3%

White, Non-Hispanic: 11%

Asian: NC

Miscellaneous

Third Grade Reading Proficiency: 45.2%

(Students meeting requirements for 4th grade)

Graduation Rate: 36.6% Attendance Rate: 53.3%

CMSD REMOTE HIGH SCHOOL

1740 East 32nd St., Cleveland, OH 44114

Grades 9-12 **Enrollment** 582 School Type District Operated By CMSD Sponsored By NA

Phone 216-838-7600

Hours NA







Star Rating



2022-2023 BY THE NUMBERS

Achievement



Ranked 32 of 42 Cleveland schools

Progress



Ranked 37 of 38 Cleveland schools

Population Diversity

Black, Non-Hispanic: 70.1% Hispanic: 14.9%

Multiracial: 3.6%

White, Non-Hispanic: 9.8%

Asian: NC

Miscellaneous

Graduation Rate: NC Attendance Rate: 75.2%

OHIO CONNECTIONS ACADEMY

3615 Superior Ave., Cleveland, OH 44114

K-8 Grades **Enrollment** 5112 **School Type** Charter Operated By Pearson

Sponsored By Ohio Council of

Community Schools

Phone 1-833-364-8832 Hours 8:00 am - 4:00 pm











2022-2023 BY THE NUMBERS

Achievement



Ranked 16 of 109 Cleveland schools

Progress



Ranked 87 of 102 Cleveland schools

Population Diversity

Black, Non-Hispanic: 13.6%

Hispanic: 6.4% Multiracial: 8.1%

White, Non-Hispanic: 70.2%

Asian: 1.3%

Miscellaneous

Third Grade Reading Proficiency: 69.6%

(Students meeting requirements for 4th grade)

Attendance Rate: 97.6%

OHIO CONNECTIONS ACADEMY

3615 Superior Ave., Cleveland, OH 44114

Grades 9-12 Enrollment 4829 **School Type** Charter Operated By Pearson

Sponsored By Ohio Council of

Community Schools

Phone 1-833-364-8832 Hours 8:00 am - 4:00 pm







Star Rating



2022-2023 BY THE NUMBERS





Achievement



Ranked 6 of 42 Cleveland schools

Progress



Ranked 30 of 38 Cleveland schools

Population Diversity

Black, Non-Hispanic: 13.7% Hispanic: 6.4%

Multiracial: 8.6%

White, Non-Hispanic: 69.8%

Asian: 1.1%

Miscellaneous

Third Grade Reading Proficiency: 63.1%

(Students meeting requirements for 4th grade)

Graduation Rate: 77.5% Attendance Rate: 96.8% College Going Rate:36.6% (Graduates enrolled in college within two years

of high school)

DIRECTORY

ALPHABETICAL

Adlai E. Stevenson School	75
Albert Bushnell Hart	35
Alfred Benesch	49
Almira	60
Andrew J Rickoff	78
Anton Grdina	75
Artemus Ward	24
Bard High School Early College Cleveland	24
Benjamin Franklin	83
Bolton	67
Breakthrough Schools: Village Preparatory	
School Willard	60
Broadway Academy	35
Broadway Academy At Mt. Pleasant	78
Buhrer	92
Campus International High School	42
Campus International School	42
CASTLE (Cleveland Academy for	
Scholarship Technology and Leadership)	49
Charles A Mooney School	84
Charles Dickens School	79
Citizens Academy Southeast	76
Citizens Leadership Academy East	68
Clara E Westropp School	25
Clark School	92
Cleveland Arts and Social Sciences Academy	39
Cleveland College Preparatory SchooL	36
Cleveland Early College High	. 106
Cleveland High School for Digital Arts	43
Cleveland Metro Remote School	. 108
Cleveland Preparatory Academy	84
Cleveland School of Architecture & Design	. 106
Cleveland School of Science Medicine	. 107
Cleveland School Of The Arts High School	. 107
CMSD Remote High School	. 108
Collinwood High School	53
Constellation Schools: Eastside Arts Academy	36
Constellation Schools: Madison	
Community Elementary	61

Constellation Schools: Old Brooklyn
Community Elementary85
Constellation Schools: Old Brooklyn
Community Middle85
Constellation Schools: Puritas Community Elementary 25
Constellation Schools: Puritas Community Middle26
Constellation Schools: Westpark
Community Elementary26
Constellation Schools: Westpark Community Middle 27
Constellation Schools: Westside Community
School of the Arts61
Daniel E Morgan School72
Davis Aerospace & Maritime High School43
Denison
Design Lab @ Health Careers44
Dike School of Arts50
Douglas MacArthur Girls' Leadership Academy27
East Academy53
East Clark54
East Preparatory Academy90
East Technical High School50
Euclid Park Elementary School54
Franklin D. Roosevelt69
Frederick Douglass High School95
Garfield
Garrett Morgan School of Engineering & Innovation 66
Garrett Morgan School of Leadership & Innovation 66
George Washington Carver51
Ginn Academy55
Glenville High School69
Global Ambassadors Language Academy28
Halle62
Hannah Gibbons-Nottingham Elementary School55
Harvard Avenue Performance Academy 103
Harvey Rice Elementary School40
Hope Academy Northcoast37
Horizon Science Academy Cleveland91
Horizon Science Academy-Cleveland Middle School 91
Horizon Science Academy-Denison Middle School95

Innovation Academy West30	0
Innovative Career Academy79	0
Invictus High School44	0
John Adams College & Career Academy 104	0
John F. Kennedy High School76	0
John Marshall School of Business and Civic Leadership 29	Pa
John Marshall School of Engineering29	W
John Marshall School of Information Technology30	Pr
Joseph M Gallagher School65	Re
Kenneth W Clement Boys' Leadership Academy56	RI
Lake Erie College Preparatory School57	RI
Lake Erie International High School62	Ri
Lakeshore Intergenerational School57	Ro
Lincoln Park Academy96	Ro
Lincoln West School Of Global Studies96	Sc
Lincoln West School of Science & Health97	SN
Louisa May Alcott Elementary School63	St
Luis Muñoz Marín School100	St
Marion C Seltzer Elementary School63	Su
Marion-Sterling Elementary School45, 51	Tł
Mary B Martin School73	Th
Mary Church Terrell64	Tr
Mary M Bethune70	Uı
Max S Hayes High School97	Va
MC^ 2 STEM High School45	W
Memorial School58	W
Menlo Park Academy98	W
Miles Park School	W
Miles School	W
Mound Elementary School37	W
Nathan Hale School80	W
Natividad Pagan International	W
Newcomers Academy98, 99	W
Near West Intergenerational School81	W
New Tech West31	W
Newton D Baker School31	W
Northeast Ohio College Preparatory School 101	
Northeast Ohio College Preparatory School Lower 101	
Northwest School of the Arts	

Ohio Connections Academy	109
Old Brook High School	86
Oliver Hazard Perry Elementary School	58
Orchard Park Academy	32
Orchard School	81
Paul L Dunbar Elementary School	83
Wings Academy	41
Promise Academy	46
Regent High School	38
Rhodes College and Career Academy	87
Rhodes School of Environmental Studies	87
Riverside School	32
Robert H Jamison School	77
Robinson G Jones Elementary School	33
Scranton School	102
SMART Academy	68
Stephanie Tubbs Jones	70
Stepstone Academy	46
Sunbeam	41
The Intergenerational School	40
The School of One 33, 47, 52, 59, 67, 72, 73, 88	, 99, 105
Tremont Montessori School	102
University of Cleveland Preparatory School	47
Valley View Elementary School	34
Wade Park	74
Walton School	100
Warner Girls Leadership Academy	39
Washington Park Community School	80
Waverly Elementary School	65
West Park Academy	34
Westside Community School of the Arts	94
Whitney M Young	77
Wilbur Wright School	64
William C Bryant Elementary School	88
William Rainey Harper	89
Willson School	74

DIRECTORY

BY NEIGHBORHOOD

Bellaire Puritas, Jefferson & Kamm's Corners	
Artemus Ward	24
Bard High School Early College Cleveland	24
Clara E Westropp School	25
Constellation Schools: Puritas Community Elementary	25
Constellation Schools: Puritas Community Middle	26
Constellation Schools: Westpark Community Middle	27
Douglas MacArthur Girls' Leadership Academy	27
Global Ambassadors Language Academy	28
Garfield	28
John Marshall School of Business and Civic Leadership	29
John Marshall School of Engineering	29
John Marshall School of Information Technology	30
Innovation Academy West	30
New Tech West	31
Newton D Baker School	31
Orchard Park Academy	32
Riverside School	32
Robinson G Jones Elementary School	33
The School of One	33
Valley View Elementary School	34
West Park Academy	
Broadway-Slavic Village	
Albert Bushnell Hart	35
Broadway Academy	35
Cleveland College Preparatory School	36
Cleveland College Preparatory SchooL Constellation Schools: Eastside Arts Academy	
	36
Constellation Schools: Eastside Arts Academy	36
Constellation Schools: Eastside Arts Academy Hope Academy Northcoast	36 37
Constellation Schools: Eastside Arts Academy Hope Academy Northcoast Mound Elementary School	36 37 37
Constellation Schools: Eastside Arts Academy Hope Academy Northcoast Mound Elementary School Northwest School of the Arts	36 37 37 38
Constellation Schools: Eastside Arts Academy Hope Academy Northcoast Mound Elementary School Northwest School of the Arts Regent High School	36 37 37 38
Constellation Schools: Eastside Arts Academy Hope Academy Northcoast Mound Elementary School Northwest School of the Arts Regent High School Warner Girls Leadership Academy	36 37 37 38
Constellation Schools: Eastside Arts Academy Hope Academy Northcoast Mound Elementary School Northwest School of the Arts Regent High School Warner Girls Leadership Academy Buckeye, Larchmere, Shaker Square & Woodland Hills	36 37 38 38 39
Constellation Schools: Eastside Arts Academy	36 37 38 38 39
Constellation Schools: Eastside Arts Academy	36 37 38 38 39
Constellation Schools: Eastside Arts Academy	36 37 38 38 39 39
Constellation Schools: Eastside Arts Academy	36 37 38 38 39 39 40 40
Constellation Schools: Eastside Arts Academy	36 37 38 38 39 39 40 40
Constellation Schools: Eastside Arts Academy	3637383839404141
Constellation Schools: Eastside Arts Academy	363738393940414141
Constellation Schools: Eastside Arts Academy	3637383939404141424243
Constellation Schools: Eastside Arts Academy	3637383939404141414243
Constellation Schools: Eastside Arts Academy	3637383940414142424343
Constellation Schools: Eastside Arts Academy	36373839394041414242434344
Constellation Schools: Eastside Arts Academy	36373839394041414242434344
Constellation Schools: Eastside Arts Academy	3637383939404141424343434445

Stepstone Academy	46
The School of One	47
University of Cleveland Preparatory School	47
Alfred Benesch	49
Central Central	
Castle (Cleveland Academy for Scholarship Technology and Leadership)	49
Dike School of Arts	50
East Technical High School	50
George Washington Carver	51
Marion-Sterling Elementary School	51
The School of One	52
Collinwood, Nottingham & Euclid-Green	
Collinwood High School	53
East Academy	53
East Clark	54
Euclid Park Elementary School	54
Ginn Academy	
Hannah Gibbons-Nottingham Elementary School	
Bella Academy of Excellence	
Kenneth W Clement Boys' Leadership Academy	
Lake Erie College Preparatory School	
Lakeshore Intergenerational School	
Memorial School	
Oliver Hazard Perry Elementary School	
The School of One	
	3 7
Cudell-Edgewater & West Boulevard	
Cudell-Edgewater & West Boulevard Almira	60
Cudell-Edgewater & West Boulevard AlmiraBreakthrough Schools: Village Preparatory School Willard	60
AlmiraBreakthrough Schools: Village Preparatory School Willard Constellation Schools: Madison Community Elementary	60 60 61
AlmiraBreakthrough Schools: Village Preparatory School Willard Constellation Schools: Madison Community Elementary Constellation Schools: Westside Community School of the Arts.	60 60 61
AlmiraBreakthrough Schools: Village Preparatory School Willard Constellation Schools: Madison Community Elementary Constellation Schools: Westside Community School of the Arts. Halle	60 60 61 61
AlmiraBreakthrough Schools: Village Preparatory School Willard Constellation Schools: Madison Community Elementary Constellation Schools: Westside Community School of the Arts. Halle	60 60 61 61 62
Almira	60 60 61 61 62 62
Almira	60 61 61 62 62 63
Almira	60 61 61 62 62 63 63
Almira	60 61 61 62 62 63 63
Almira	60 61 61 62 62 63 63 64
Almira	60 61 61 62 63 63 64
Almira	60 61 62 63 63 64 64
Almira	60 61 62 63 63 64 64
Almira	60 61 62 63 63 64 64
Almira	60 61 61 62 63 63 64 64
Almira	60 61 62 63 63 64 65 65 65
Almira	60 61 62 63 63 64 65 65 65
Almira	60 61 62 63 64 64 65 65 66
Almira	60 61 62 63 64 64 65 65 66
Almira	60 61 62 63 63 64 65 65 66 66
Almira	60 61 62 63 63 64 65 65 66 66

Glenville High School	69
Mary M Bethune	70
Stephanie Tubbs Jones	70
Stonebrook-White Montessori	71
The School of One	
Hough	
Daniel E Morgan School	72
Mary B Martin School	73
The School of One	73
Wade Park	74
Willson School	74
Kinsman	
Anton Grdina	75
Lee-Harvard/Lee-Miles	
Adlai Stevenson School	75
Citizens Academy Southeast	76
John F Kennedy High School	76
Robert H Jamison School	77
Whitney M Young	
Mt. Pleasant	
Andrew J Rickoff	78
Broadway Academy At Mt. Pleasant	78
Charles Dickens School	79
Innovative Career Academy	79
Nathan Hale School	80
Newburgh Heights	
Newburgh Heights Washington Park Community School	80
	80
Washington Park Community School	
Washington Park Community School Ohio City	81
Washington Park Community School Ohio City Near West Intergenerational School	81 81
Washington Park Community School Ohio City Near West Intergenerational School Orchard School	81 81
Washington Park Community School Ohio City Near West Intergenerational School Orchard School Paul L Dunbar Elementary School	81 81 83
Washington Park Community School Ohio City Near West Intergenerational School Orchard School Paul L Dunbar Elementary School Old Brooklyn	81 81 83
Washington Park Community School	81 81 83 83
Washington Park Community School	81 83 83 84
Washington Park Community School Ohio City Near West Intergenerational School Orchard School Paul L Dunbar Elementary School Old Brooklyn Benjamin Franklin Charles A Mooney School Cleveland Preparatory Academy	81 83 83 84 84 ary85
Washington Park Community School Ohio City Near West Intergenerational School	81 83 83 84 84 ary85
Washington Park Community School Ohio City Near West Intergenerational School Orchard School Paul L Dunbar Elementary School Old Brooklyn Benjamin Franklin Charles A Mooney School Cleveland Preparatory Academy Constellation Schools: Old Brooklyn Community Element Constellation Schools: Old Brooklyn Community Middle.	81 83 83 84 84 ary85 85
Washington Park Community School	81 83 83 84 84 ary85 85 86
Washington Park Community School Ohio City Near West Intergenerational School	81 83 83 84 85 85 86 86
Washington Park Community School Ohio City Near West Intergenerational School Orchard School Paul L Dunbar Elementary School Old Brooklyn Benjamin Franklin Charles A Mooney School Cleveland Preparatory Academy Constellation Schools: Old Brooklyn Community Element Constellation Schools: Old Brooklyn Community Middle. Facing History High School @ Charles Mooney. Old Brook High School Rhodes College and Career Academy.	81838384858585868687
Washington Park Community School Ohio City Near West Intergenerational School Orchard School Paul L Dunbar Elementary School Old Brooklyn Benjamin Franklin Charles A Mooney School Cleveland Preparatory Academy Constellation Schools: Old Brooklyn Community Element Constellation Schools: Old Brooklyn Community Middle. Facing History High School @ Charles Mooney Old Brook High School Rhodes College and Career Academy Rhodes School of Environmental Studies	81 83 83 84 85 85 86 86 86
Washington Park Community School Ohio City Near West Intergenerational School	81838384858586868688
Washington Park Community School Ohio City Near West Intergenerational School	81838384858586868688
Washington Park Community School Ohio City Near West Intergenerational School	8183838485858686878788
Washington Park Community School Ohio City Near West Intergenerational School Orchard School Paul L Dunbar Elementary School Old Brooklyn Benjamin Franklin Charles A Mooney School Cleveland Preparatory Academy Constellation Schools: Old Brooklyn Community Element Constellation Schools: Old Brooklyn Community Middle. Facing History High School @ Charles Mooney Old Brook High School Rhodes College and Career Academy Rhodes School of Environmental Studies William C Bryant Elementary School The School of One William Rainey Harper St. Clair-Superior	8183838485858686878788
Washington Park Community School Ohio City Near West Intergenerational School	818383848585868687888989

Stockyards, Clark-Fulton, Brooklyn Centre
Buhrer92
Clark School92
Constellation Schools: Westside Community School of the Arts 94
Denison
Frederick Douglass High School95
Horizon Science Academy-Denison Middle School95
Lincoln Park Academy96
Lincoln West School Of Global Studies96
Lincoln West School of Science & Health97
Max S Hayes High School97
Menlo Park Academy98
Natividad Pagan International Newcomers Academy98
Natividad Pagan International Newcomers Academy99
The School of One
Tremont Tremont
Walton School100
Luis Muñoz Marín School100
Northeast Ohio College Preparatory School Lower101
Northeast Ohio College Preparatory School101
Scranton School102
Tremont Montessori School102
Jnion-Miles
Village Preparatory School Woodland Hills103
Harvard Avenue Performance Academy103
John Adams College & Career Academy104
Miles School104
Miles Park School105
The School of One105
Jniversity Circle
Cleveland Early College High106
Cleveland School of Architecture & Design106
Cleveland School of Science & Medicine107
Cleveland School Of The Arts High School107
/irtual
Cleveland Metro Remote School108
CMSD Remote High School108
Obje Connections Academy 109

DIRECTORY

BY GRADE

PreK-8	
Adlai Stevenson School	75
Albert Bushnell Hart	35
Alfred Benesch	49
Almira	60
Andrew J Rickoff	78
Anton Grdina	75
Artemus Ward	24
Bella Academy of Excellence	56
Benjamin Franklin	83
Bolton	67
Breakthrough Schools: Village Preparatory	
School Willard	60
Broadway Academy	35
Broadway Academy at Mt. Pleasant	78
Buhrer	92
Campus International School	42
Charles A Mooney School	84
Charles Dickens School	79
Citizens Academy Southeast	76
Citizens Leadership Academy East	68
Clara E Westropp School	25
Clark School	92
Cleveland Arts and Social Sciences Academy	39
Cleveland College Preparatory School	36
Cleveland Metro Remote School	108
Cleveland Preparatory Academy	84
Constellation Schools: Eastside Arts Academy	36
Constellation Schools: Madison	
Community Elementary	61
Constellation Schools: Old Brooklyn	
Community Elementary	85
Constellation Schools: Puritas	
Community Elementary	25
Constellation Schools: Westpark	
Community Elementary	26
Constellation Schools: Westside	
Community School of the Arts	61
Daniel E Morgan School	72
Denison	94
Douglas MacArthur Girls' Leadership Academy	27
East Academy	53

East Clark	54
East Preparatory Academy	90
Euclid Park Elementary School	54
Franklin D. Roosevelt	69
Garfield	28
George Washington Carver	51
Global Ambassadors Language Academy	28
Halle	62
Hannah Gibbons-Nottingham Elementary School	55
Harvard Avenue Performance Academy	103
Harvey Rice Elementary School	40
Hope Academy Northcoast	37
Horizon Science Academy-Cleveland Middle School	91
Horizon Science Academy-Denison Middle School	95
Innovation Academy West	30
Joseph M Gallagher School	65
Kenneth W Clement Boys' Leadership Academy	56
Lake Erie College Preparatory School	57
Lakeshore Intergenerational School	57
Lincoln Park Academy	96
Louisa May Alcott Elementary School	63
Luis Muñoz Marín School	100
Marion C Seltzer Elementary School	63
Marion-Sterling Elementary School45	, 51
Mary B Martin School	73
Mary Church Terrell	64
Mary M Bethune	70
Memorial School	58
Menlo Park Academy	98
Miles Park School	105
Miles School	104
Mound Elementary School	37
Nathan Hale School	80
Natividad Pagan International Newcomers Academy	98
Near West Intergenerational School	81
Newton D Baker School	31
Northeast Ohio College Preparatory School Lower	101
Northwest School of the Arts	38
Ohio Connections Academy	109
Oliver Hazard Perry Elementary School	58
Orchard Park Academy	32
Orchard School	81

Paul L Dunbar Elementary School83	Cleveland School of Science & Medicine
Riverside School32	Cleveland School Of The Arts High School
Robert H Jamison School77	CMSD Remote High School108
Robinson G Jones Elementary School33	Collinwood High School53
Scranton School	Davis Aerospace & Maritime High School43
SMART Academy68	Design Lab @ Health Careers44
Stephanie Tubbs Jones70	Dike School of Arts50
Stepstone Academy46	East Technical High School50
Stonebrook-White Montessori71	Frederick Douglass High School95
Sunbeam41	Garrett Morgan School of Engineering & Innovation 66
The Intergenerational School40	Garrett Morgan School of Leadership & Innovation 66
Tremont Montessori School	Ginn Academy55
University of Cleveland Preparatory School47	Glenville High School69
Valley View Elementary School34	Horizon Science Academy Cleveland91
Wade Park74	Innovative Career Academy79
Walton School 100	Invictus High School44
Warner Girls Leadership Academy39	John Adams College & Career Academy 104
Washington Park Community School80	John F. Kennedy High School76
Waverly Elementary School65	John Marshall School of Business and Civic Leadership. 29
West Park Academy34	John Marshall School of Engineering29
Westside Community School of the Arts94	John Marshall School of Information Technology 30
Whitney M Young77	Lake Erie International High School62
Wilbur Wright School64	Lincoln West School Of Global Studies96
William C Bryant Elementary School88	Lincoln West School of Science & Health97
William Rainey Harper89	Max S Hayes High School97
Willson School74	MC^2 STEM High School45
Wings Academy41	Natividad Pagan International Newcomers Academy99
	New Tech West31
Middle School	Northeast Ohio College Preparatory School 101
Constellation Schools: Old Brooklyn	Ohio Connections Academy109
Community Middle85	Old Brook High School86
Constellation Schools: Puritas Community Middle 26	Promise Academy46
Constellation Schools: Westpark Community Middle 27	Regent High School38
	Rhodes College and Career Academy87
High School	Rhodes School of Environmental Studies87
Bard High School Early College Cleveland24	The School of One 33, 47, 52, 59, 67, 72, 73, 88, 99, 105
Campus International High School42	
Castle (Cleveland Academy for	
Scholarship Technology and Leadership)49	
Cleveland Early College High106	
Cleveland High School for Digital Arts43	
Cleveland School of Architecture & Design	

Cleveland School of Science & Medicine107
Cleveland School Of The Arts High School 107
CMSD Remote High School108
Collinwood High School53
Davis Aerospace & Maritime High School43
Design Lab @ Health Careers44
Dike School of Arts50
East Technical High School50
Frederick Douglass High School95
Garrett Morgan School of Engineering & Innovation 66
Garrett Morgan School of Leadership & Innovation 66
Ginn Academy55
Glenville High School69
Horizon Science Academy Cleveland91
Innovative Career Academy79
Invictus High School44
John Adams College & Career Academy 104
John F. Kennedy High School76
John Marshall School of Business and Civic Leadership. 29
John Marshall School of Engineering29
John Marshall School of Information Technology30
Lake Erie International High School62
Lincoln West School Of Global Studies96
Lincoln West School of Science & Health97
Max S Hayes High School97
MC^2 STEM High School45
Natividad Pagan International Newcomers Academy 99
New Tech West31
Northeast Ohio College Preparatory School 101
Ohio Connections Academy 109
Old Brook High School86
Promise Academy46
Regent High School38
Rhodes College and Career Academy87
Rhodes School of Environmental Studies87
The School of One 33, 47, 52, 59, 67, 72, 73, 88, 99, 105



FIND THE BEST-FIT SCHOOL FOR YOUR CHILD